

For Research Use Only

IHCeasy PSMC6 Ready-To-Use IHC Kit

Catalog Number: KHC1646

General Information

Sample type: FFPE tissue Cited sample type: Reactivity: Human, Mouse, Rat **Cited Reactivity:**

Assay typ Immunohistochemistry Primary antibody type: Rabbit Polyclonal Secondary antibody type: Polymer-HRP-Goat anti-Rabbit

Kit Component

Component	Size	Concentration
Antigen Retrieval Buffer	100 mL	50×
Washing Buffer	100 mL ×2	20×
Blocking Buffer	5 mL	RTU
Primary Antibody	5 mL	RTU
Secondary Antibody	5 mL	RTU
Chromogen Component A	0.2 mL	RTU
Chromogen Component B	4 mL	RTU
Signal Enhancer	5 mL	RTU
Counter Staining Reagent	5 mL	RTU
Mounting Media	5 mL	RTU
Control Slide	1 slide (Optional)	FFPE
Datasheet	1 Сору	
Manual	1 Сору	

Storage Instructions

All the reagents are stored at 2-8°C. The kit is stable for 6 months from the date of receipt.

Background

PSMC6(proteasome (prosome, macropain) 26S subunit, ATPase, 6) is also named as CADP44, MGC12520, P44, SUG2, p42 and belongs to the AAA ATPase family. It is a component of the 26S protease, which is involved in the ATP-dependent degradation of ubiquitinated proteins. The regulatory (or ATPase) complex confers ATP dependency and substrate specificity to the 26S complex.

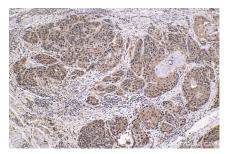
Synonyms

CADP44, p42, P44, Proteasome subunit p42, PSMC6, Rpt4, SUG2

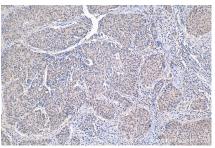
For technical support and original validation data for this product please contact: T: 1 (888) 4PTGLAB (1-888-478-4522) (toll E: proteintech@ptglab.com free in USA), or 1(312) 455-8498 (outside W: ptglab.com USA)

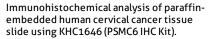
This product is exclusively available under Proteintech Group brand and is not available to purchase from any other manufacturer.

Selected Validation Data



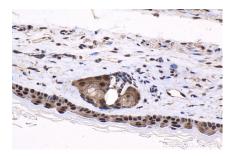
Immunohistochemical analysis of paraffinembedded human oesophagus cancer tissue slide using KHC1646 (PSMC6 IHC Kit).







Immunohistochemical analysis of paraffinembedded mouse brain tissue slide using KHC1646 (PSMC6 IHC Kit).



Immunohistochemical analysis of paraffinembedded mouse skin tissue slide using KHC1646 (PSMC6 IHC Kit).



Immunohistochemical analysis of paraffinembedded rat brain tissue slide using KHC1646 (PSMC6 IHC Kit).



Immunohistochemical analysis of paraffinembedded rat skin tissue slide using KHC1646 (PSMC6 IHC Kit).



Immunohistochemical analysis of paraffinembedded rat small intestine tissue slide using KHC1646 (PSMC6 IHC Kit).