



# IHCeasy KANK1 Ready-To-Use IHC Kit

Catalog Number: KHC1734

**General Information** 

Sample type: FFPE tissue Cited sample type: Reactivity: Human, Mouse, Rat Cited Reactivity: Assay type: Immunohistochemistry Primary antibody type: Rabbit Polyclonal

Secondary antibody type: Polymer-HRP-Goat anti-Rabbit

#### Kit Component

Component	Size	Concentration
Antigen Retrieval Buffer	100 mL	50×
Washing Buffer	100 mL ×2	20×
Blocking Buffer	5 mL	RTU
Primary Antibody	5 mL	RTU
Secondary Antibody	5 mL	RTU
Chromogen Component A	0.2 mL	RTU
Chromogen Component B	4 mL	RTU
Signal Enhancer	5 mL	RTU
Counter Staining Reagent	5 mL	RTU
Mounting Media	5 mL	RTU
Control Slide	1 slide (Optional)	FFPE
Datasheet	1 Copy	
Manual	1 Copy	

### Storage Instructions

All the reagents are stored at 2-8°C. The kit is stable for 6 months from the date of receipt.

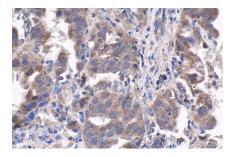
#### Background

KANK1 (KN motif and ankyrin repeat domain-containing protein 1) is involved in the control of cytoskeleton formation by regulating actin polymerization, inhibiting actin fiber formation and cell migration. It inhibits RhoA activity, the formation of lamellipodia but not of filopodia. It also inhibits fibronectin-mediated cell spreading and regulates Rac signaling pathways. Talin-KANK1 interaction controls the recruitment of cortical microtubule stabilizing complexes to focal adhesions.

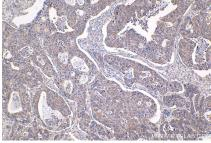
## Synonyms

ANKRD15, DKFZp451G231, KANK, KANK1, KIAA0172

#### **Selected Validation Data**



Immunohistochemical analysis of paraffinembedded human lung cancer tissue slide using KHC1734 (KANK1 IHC Kit).



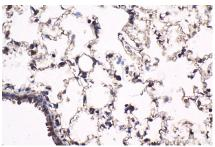
Immunohistochemical analysis of paraffinembedded human stomach cancer tissue slide using KHC1734 (KANK1 IHC Kit).



Immunohistochemical analysis of paraffinembedded mouse lung tissue slide using KHC1734 (KANK1 IHC Kit).



Immunohistochemical analysis of paraffinembedded mouse skeletal muscle tissue slide using KHC1734 (KANK1 IHC Kit).



Immunohistochemical analysis of paraffinembedded rat lung tissue slide using KHC1734 (KANK1 IHC Kit).