



# IHCeasy NFE2 Ready-To-Use IHC Kit

Catalog Number: KHC1761

General Information

Sample type: FFPE tissue Cited sample type: Reactivity: Human, Mouse Cited Reactivity: Assay type: Immunohistochemistry Primary antibody type: Rabbit Polyclonal

Secondary antibody type: Polymer-HRP-Goat anti-Rabbit

#### Kit Component

Antigen Retrieval Buffer 100 mL	50×
Washing Buffer 100 mL × 2	20×
Blocking Buffer 5 mL	RTU
Primary Antibody 5 mL	RTU
Secondary Antibody 5 mL	RTU
Chromogen Component A 0.2 mL	RTU
Chromogen Component B 4 mL	RTU
Signal Enhancer 5 mL	RTU
Counter Staining Reagent 5 mL	RTU
Mounting Media 5 mL	RTU
Control Slide 1 slide (Optional)	FFPE
Datasheet 1 Copy	
Manual 1 Copy	

### **Storage Instructions**

All the reagents are stored at 2-8°C. The kit is stable for 6 months from the date of receipt.

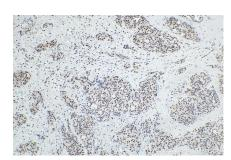
#### Background

The transcription factor p45 nuclear factor-erythroid-derived 2(NFE2) is one component of the NF-E2 complex that essential for regulating reythroid and megakaryocytic maturation and differentiation. It also plays crucial roles in erythroid and megakaryocytic lineages. NFE2 recognizes the TCAT/C sequence of the AP-1-like core palindrome present in a number of erythroid and megakaryocytic gene promoters, and acts as a activator. And it may has a role in all aspects of hemoglobin production from globin and heme synthesis to procurement of iron.

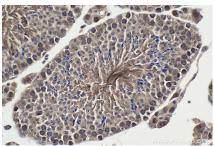
#### **Synonyms**

Leucine zipper protein NF E2, NF E2, NFE2, p45, p45 NF E2

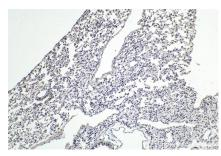
## Selected Validation Data



Immunohistochemical analysis of paraffinembedded human thyroid cancer tissue slide using KHC1761 (NFE2 IHC Kit).



Immunohistochemical analysis of paraffinembedded mouse testis tissue slide using KHC1761 (NFE2 IHC Kit).



Immunohistochemical analysis of paraffinembedded mouse lung tissue slide using KHC1761 (NFE2 IHC Kit).