



## IHCeasy VPS36 Ready-To-Use IHC Kit

Catalog Number: KHC1809

**General Information** 

Sample type: FFPE tissue Cited sample type: Reactivity: Human, Mouse, Rat Cited Reactivity: Assay type: Immunohistochemistry Primary antibody type: Rabbit Polyclonal

Secondary antibody type: Polymer-HRP-Goat anti-Rabbit

## Kit Component

Component	Size	Concentration
Antigen Retrieval Buffer	100 mL	50×
Washing Buffer	100 mL ×2	20×
Blocking Buffer	5 mL	RTU
Primary Antibody	5 mL	RTU
Secondary Antibody	5 mL	RTU
Chromogen Component A	0.2 mL	RTU
Chromogen Component B	4 mL	RTU
Signal Enhancer	5 mL	RTU
Counter Staining Reagent	5 mL	RTU
Mounting Media	5 mL	RTU
Control Slide	1 slide (Optional)	FFPE
Datasheet	1 Copy	
Manual	1 Copy	

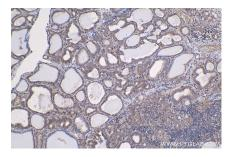
**Storage Instructions** 

All the reagents are stored at 2-8°C. The kit is stable for 6 months from the date of receipt.

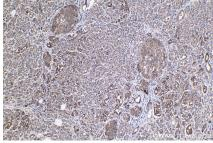
Synonyms

C13orf9, CGI 145, EAP45, ESCRT II complex subunit VPS36, VPS36

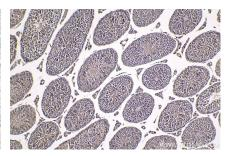
## **Selected Validation Data**



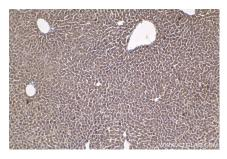
Immunohistochemical analysis of paraffinembedded human thyroid cancer tissue slide using KHC1809 (VPS36 IHC Kit).



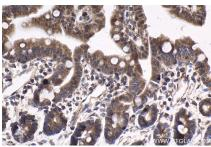
Immunohistochemical analysis of paraffinembedded human pancreas cancer tissue slide using KHC1809 (VPS36 IHC Kit).



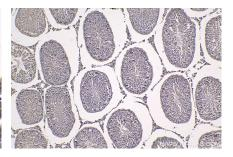
Immunohistochemical analysis of paraffinembedded mouse testis tissue slide using KHC1809 (VPS36 IHC Kit).



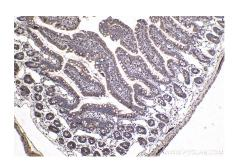
Immunohistochemical analysis of paraffinembedded mouse liver tissue slide using KHC1809 (VPS36 IHC Kit).



Immunohistochemical analysis of paraffinembedded mouse small intestine tissue slide using KHC1809 (VPS36 IHC Kit).



Immunohistochemical analysis of paraffinembedded rat testis tissue slide using KHC1809 (VPS36 IHC Kit).



Immunohistochemical analysis of paraffinembedded rat small intestine tissue slide using KHC1809 (VPS36 IHC Kit).