

For Research Use Only

IHCeasy TTC5 Ready-To-Use IHC Kit

Catalog Number: KHC1829

General Information

Sample type: FFPE tissue Cited sample type: Reactivity: Human, Mouse **Cited Reactivity:**

Assay type: Immunohistochemistry Primary antibody type: Rabbit Polyclonal Secondary antibody type: Polymer-HRP-Goat anti-Rabbit

Kit Component

| Size | Concentration |
|--------------------|---|
| 100 mL | 50× |
| 100 mL ×2 | 20× |
| 5 mL | RTU |
| 5 mL | RTU |
| 5 mL | RTU |
| 0.2 mL | RTU |
| 4 mL | RTU |
| 5 mL | RTU |
| 5 mL | RTU |
| 5 mL | RTU |
| 1 slide (Optional) | FFPE |
| 1 Сору | |
| 1 Сору | |
| | 100 mL 100 mL ×2 5 mL 5 mL 5 mL 0.2 mL 4 mL 5 mL 5 mL 5 mL 5 mL 1 slide (Optional) 1 Copy |

Storage Instructions

All the reagents are stored at 2-8°C. The kit is stable for 6 months from the date of receipt.

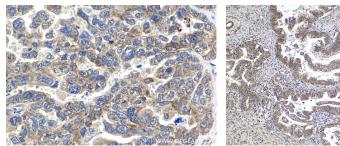
Synonyms

Strap, TPR repeat protein 5, TTC5

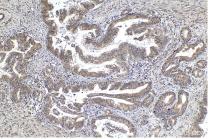
For technical support and original validation data for this product please contact: T: 1 (888) 4PTGLAB (1-888-478-4522) (toll E: proteintech@ptglab.com free in USA), or 1(312) 455-8498 (outside W: ptglab.com USA)

This product is exclusively available under Proteintech Group brand and is not available to purchase from any other manufacturer.

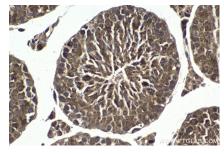
Selected Validation Data



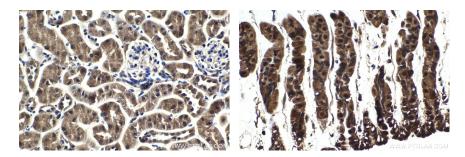
Immunohistochemical analysis of paraffinembedded human ovary tumor tissue slide using KHC1829 (TTC5 IHC Kit).



Immunohistochemical analysis of paraffinembedded human pancreas cancer tissue slide using KHC1829 (TTC5 IHC Kit).



Immunohistochemical analysis of paraffinembedded mouse testis tissue slide using KHC1829 (TTC5 IHC Kit).



Immunohistochemical analysis of paraffin-embedded mouse kidney tissue slide using KHC1829 (TTC5 IHC Kit).

Immunohistochemical analysis of paraffin-embedded mouse stomach tissue slide using KHC1829 (TTC5 IHC Kit).