



IHCeasy SIX5 Ready-To-Use IHC Kit

Catalog Number: KHC1830

General Information

Sample type: FFPE tissue Cited sample type: Reactivity: Human, Mouse Cited Reactivity: Assay type: Immunohistochemistry Primary antibody type: Rabbit Polyclonal

Secondary antibody type: Polymer-HRP-Goat anti-Rabbit

Kit Component

Component	Size	Concentration
Antigen Retrieval Buffer	100 mL	50×
Washing Buffer	100 mL ×2	20×
Blocking Buffer	5 mL	RTU
Primary Antibody	5 mL	RTU
Secondary Antibody	5 mL	RTU
Chromogen Component A	0.2 mL	RTU
Chromogen Component B	4 mL	RTU
Signal Enhancer	5 mL	RTU
Counter Staining Reagent	5 mL	RTU
Mounting Media	5 mL	RTU
Control Slide	1 slide (Optional)	FFPE
Datasheet	1 Copy	
Manual	1 Copy	

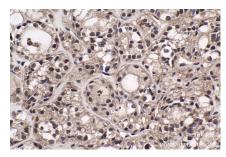
Storage Instructions

All the reagents are stored at 2-8°C. The kit is stable for 6 months from the date of receipt.

Synonyms

BOR2, DMAHP, Homeobox protein SIX5, Sine oculis homeobox homolog 5, SIX homeobox 5, SIX5

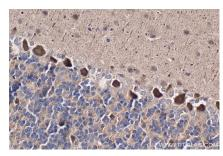
Selected Validation Data



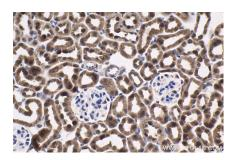
Immunohistochemical analysis of paraffinembedded human thyroid cancer tissue slide using KHC1830 (SIX5 IHC Kit).



Immunohistochemical analysis of paraffinembedded mouse liver tissue slide using KHC1830 (SIX5 IHC Kit).



Immunohistochemical analysis of paraffinembedded mouse cerebellum tissue slide using KHC1830 (SIX5 IHC Kit).



Immunohistochemical analysis of paraffinembedded mouse kidney tissue slide using KHC1830 (SIX5 IHC Kit).