

For Research Use Only

IHCeasy IWS1 Ready-To-Use IHC Kit

Catalog Number: KHC1885

General Information

Sample type: FFPE tissue Cited sample type: Reactivity: Human, Mouse **Cited Reactivity:**

Assay type: Immunohistochemistry Primary antibody type: Rabbit Polyclonal Secondary antibody type: Polymer-HRP-Goat anti-Rabbit

Kit Component

Size	Concentration
100 mL	50×
100 mL ×2	20×
5 mL	RTU
5 mL	RTU
5 mL	RTU
0.2 mL	RTU
4 mL	RTU
5 mL	RTU
5 mL	RTU
5 mL	RTU
1 slide (Optional)	FFPE
1 Сору	
1 Сору	
	100 mL 100 mL ×2 5 mL 5 mL 5 mL 0.2 mL 4 mL 5 mL 5 mL 5 mL 5 mL 1 slide (Optional) 1 Copy

Storage Instructions

All the reagents are stored at 2-8°C. The kit is stable for 6 months from the date of receipt.

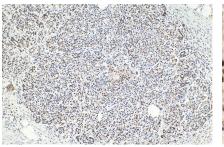
Synonyms

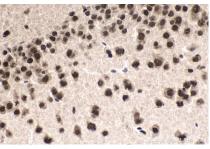
IWS1, IWS1 homolog (S. cerevisiae), IWS1 like protein, IWS1L, Protein IWS1 homolog

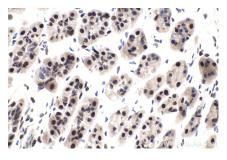
For technical support and original validation data for this product please contact: T: 1 (888) 4PTGLAB (1-888-478-4522) (toll E: proteintech@ptglab.com free in USA), or 1(312) 455-8498 (outside W: ptglab.com USA)

This product is exclusively available under Proteintech Group brand and is not available to purchase from any other manufacturer.

Selected Validation Data







Immunohistochemical analysis of paraffin-
embedded human pancreas cancer tissue
slide using KHC1885 (IWS1 IHC Kit).Immuno
embedd
KHC1885

Immunohistochemical analysis of paraffinembedded mouse brain tissue slide using KHC1885 (IWS1 IHC Kit).

Immunohistochemical analysis of paraffinembedded mouse stomach tissue slide using KHC1885 (IWS1 IHC Kit).