

For Research Use Only

IHCeasy TRIM8 Ready-To-Use IHC Kit

Catalog Number: KHC1912

General Information

Sample type: FFPE tissue Cited sample type: Reactivity: Human, Mouse **Cited Reactivity:**

Assay type: Immunohistochemistry Primary antibody type: Rabbit Polyclonal Secondary antibody type: Polymer-HRP-Goat anti-Rabbit

Kit Component

Size	Concentration
100 mL	50×
100 mL ×2	20×
5 mL	RTU
5 mL	RTU
5 mL	RTU
0.2 mL	RTU
4 mL	RTU
5 mL	RTU
5 mL	RTU
5 mL	RTU
1 slide (Optional)	FFPE
1 Сору	
1 Сору	
	100 mL 100 mL ×2 5 mL 5 mL 5 mL 0.2 mL 4 mL 5 mL 5 mL 5 mL 5 mL 1 slide (Optional) 1 Copy

Storage Instructions

All the reagents are stored at 2-8°C. The kit is stable for 6 months from the date of receipt.

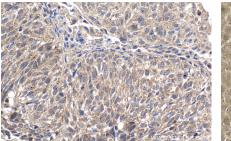
Synonyms

GERP, RING finger protein 27, RNF27, TRIM8, tripartite motif containing 8

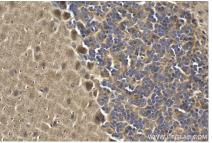
For technical support and original validation data for this product please contact: T: 1 (888) 4PTGLAB (1-888-478-4522) (toll E: proteintech@ptglab.com free in USA), or 1(312) 455-8498 (outside W: ptglab.com USA)

This product is exclusively available under Proteintech Group brand and is not available to purchase from any other manufacturer.

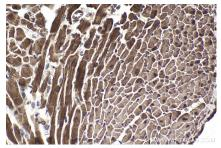
Selected Validation Data



Immunohistochemical analysis of paraffinembedded human lung cancer tissue slide using KHC1912 (TRIM8 IHC Kit).



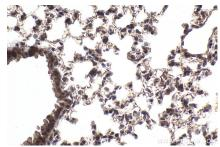
Immunohistochemical analysis of paraffinembedded mouse cerebellum tissue slide using KHC1912 (TRIM8 IHC Kit).



Immunohistochemical analysis of paraffinembedded mouse heart tissue slide using KHC1912 (TRIM8 IHC Kit).



Immunohistochemical analysis of paraffinembedded mouse liver tissue slide using KHC1912 (TRIM8 IHC Kit).



Immunohistochemical analysis of paraffinembedded mouse lung tissue slide using KHC1912 (TRIM8 IHC Kit).