For Research Use Only

RAG2 Polyclonal antibody Catalog Number: 11825-1-AP 3 Publications




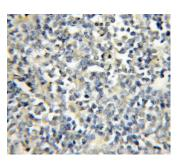
Basic Information	Catalog Number: 11825-1-AP	GenBank Accession Number:	Purification Method:	
	Size:	BC022397	Antigen affinity purification Recommended Dilutions:	
	150ul , Concentration: 200 ug/ml by	GeneID (NCBI): 5897	WB 1:200-1:1000	
	Nanodrop and 193 ug/ml by Bradford		IP 0.5-4.0 ug for 1.0-3.0 mg of total	
	method using BSA as the standard;	P55895	protein lysate	
	Source:	Full Name:	IHC 1:20-1:200	
	Rabbit	recombination activating gen	IF/ICC 1:10-1:100 e 2	
	lsotype:	Calculated MW:		
	IgG	527 aa, 59 kDa		
	Immunogen Catalog Number:	Observed MW:		
	AG2393	57-62 kDa		
Applications	Tested Applications:	Applications: Positive Controls:		
	WB, IHC, IF/ICC, IP, ELISA	WB : A	WB : A375 cells, mouse thymus tissue	
	Cited Applications:		75 cells,	
	WB, IF	See difficient IHC : human lymphoma tissue,		
	Species Specificity:			
	human, mouse, rat	IF/ICC	: Hela cells,	
	Cited Species:			
	mouse			
	Note-IHC: suggested antigen ra TE buffer pH 9.0; (*) Alternativ retrieval may be performed w buffer pH 6.0	vely, antigen		
	Recombination activating gene 2(RA		plex(RAG1 and RAG2), which mediates the DNA	
Background Information	process leading to expression of a sir recognition by the B-cell antigen rece breaks by the RAG complex on one in to pericentromeric heterochromatin, p allele. In the RAG complex, RAG2 is n	gle immunoglobulin heavy cha ptor (BCR) expressed on indivio nmunoglobulin allele induces <i>i</i> preventing accessibility to the ot the catalytic component but	dual B-lymphocytes. The introduction of DNA ATM-dependent repositioning of the other allel	
	process leading to expression of a sim recognition by the B-cell antigen rece breaks by the RAG complex on one in to pericentromeric heterochromatin, allele. In the RAG complex, RAG2 is n mediated by RAG1. It probably acts a	gle immunoglobulin heavy cha ptor (BCR) expressed on indivio nmunoglobulin allele induces <i>i</i> preventing accessibility to the ot the catalytic component but	ain allele to enforce clonality and monospecifi dual B-lymphocytes. The introduction of DNA ATM-dependent repositioning of the other allel RAG complex and recombination of the second is required for all known catalytic activities	
	process leading to expression of a sim recognition by the B-cell antigen rece breaks by the RAG complex on one in to pericentromeric heterochromatin, J allele. In the RAG complex, RAG2 is n mediated by RAG1. It probably acts a Author Pub	gle immunoglobulin heavy cha ptor (BCR) expressed on indivio nmunoglobulin allele induces / preventing accessibility to the ot the catalytic component but s a sensor of chromatin state th	ain allele to enforce clonality and monospecifi dual B-lymphocytes. The introduction of DNA ATM-dependent repositioning of the other allel RAG complex and recombination of the second is required for all known catalytic activities at recruits the RAG complex to H3K4me3	
Background Information	process leading to expression of a sim recognition by the B-cell antigen rece breaks by the RAG complex on one in to pericentromeric heterochromatin, p allele. In the RAG complex, RAG2 is n mediated by RAG1. It probably acts at Author Pub Tomas Zelenka 363	gle immunoglobulin heavy cha ptor (BCR) expressed on indivi- nmunoglobulin allele induces A preventing accessibility to the ot the catalytic component but s a sensor of chromatin state th med ID Journal	ain allele to enforce clonality and monospecifi dual B-lymphocytes. The introduction of DNA ATM-dependent repositioning of the other allel RAG complex and recombination of the second is required for all known catalytic activities at recruits the RAG complex to H3K4me3 Application	
	process leading to expression of a sim recognition by the B-cell antigen rece breaks by the RAG complex on one in to pericentromeric heterochromatin, j allele. In the RAG complex, RAG2 is n mediated by RAG1. It probably acts and Author Pub Tomas Zelenka 363 Jannek Hauser 244	gle immunoglobulin heavy char ptor (BCR) expressed on indivio munoglobulin allele induces / preventing accessibility to the ot the catalytic component but s a sensor of chromatin state the med ID Journal 176298 Nat Commun	ain allele to enforce clonality and monospecifi dual B-lymphocytes. The introduction of DNA ATM-dependent repositioning of the other allel RAG complex and recombination of the second is required for all known catalytic activities at recruits the RAG complex to H3K4me3 Application WB	
	process leading to expression of a sim recognition by the B-cell antigen rece breaks by the RAG complex on one in to pericentromeric heterochromatin, j allele. In the RAG complex, RAG2 is n mediated by RAG1. It probably acts and Author Put Tomas Zelenka 363 Jannek Hauser 244	gle immunoglobulin heavy char ptor (BCR) expressed on indivious nmunoglobulin allele induces A preventing accessibility to the ot the catalytic component but is a sensor of chromatin state the med ID Journal (76298 Nat Commun (70503 J Immunol	ain allele to enforce clonality and monospecif dual B-lymphocytes. The introduction of DNA ATM-dependent repositioning of the other alle RAG complex and recombination of the second is required for all known catalytic activities at recruits the RAG complex to H3K4me3 Application WB WB	
Notable Publications	process leading to expression of a sim recognition by the B-cell antigen rece breaks by the RAG complex on one in to pericentromeric heterochromatin, j allele. In the RAG complex, RAG2 is n mediated by RAG1. It probably acts a Author Pub Tomas Zelenka 363 Jannek Hauser 244 Mehmet Emin Şeker 394 Storage: Storage Store at -20°C. Stable for one year after Storage Buffer:	gle immunoglobulin heavy char ptor (BCR) expressed on indivio immunoglobulin allele induces A preventing accessibility to the ot the catalytic component but is a sensor of chromatin state the immed ID Journal i76298 Nat Commun i70503 J Immunol i60845 Hum Cell er shipment.	ain allele to enforce clonality and monospecif dual B-lymphocytes. The introduction of DNA ATM-dependent repositioning of the other alle RAG complex and recombination of the second is required for all known catalytic activities at recruits the RAG complex to H3K4me3 Application WB WB	
	process leading to expression of a sim recognition by the B-cell antigen rece breaks by the RAG complex on one in to pericentromeric heterochromatin, j allele. In the RAG complex, RAG2 is n mediated by RAG1. It probably acts a Author Put Tomas Zelenka 363 Jannek Hauser 244 Mehmet Emin Şeker 394 Storage: Storage Buffer: PBS with 0.02% sodium azide and 50	gle immunoglobulin heavy char ptor (BCR) expressed on indivious nmunoglobulin allele induces A preventing accessibility to the ot the catalytic component but is a sensor of chromatin state the med ID Journal i76298 Nat Commun i70503 J Immunol i60845 Hum Cell er shipment.	ain allele to enforce clonality and monospecif dual B-lymphocytes. The introduction of DNA ATM-dependent repositioning of the other alle RAG complex and recombination of the second is required for all known catalytic activities at recruits the RAG complex to H3K4me3 Application WB WB	
Notable Publications	process leading to expression of a sim recognition by the B-cell antigen rece breaks by the RAG complex on one in to pericentromeric heterochromatin, j allele. In the RAG complex, RAG2 is n mediated by RAG1. It probably acts a Author Pub Tomas Zelenka 363 Jannek Hauser 244 Mehmet Emin Şeker 394 Storage: Storage Store at -20°C. Stable for one year after Storage Buffer:	gle immunoglobulin heavy char ptor (BCR) expressed on indivious nmunoglobulin allele induces A preventing accessibility to the ot the catalytic component but is a sensor of chromatin state the med ID Journal i76298 Nat Commun i70503 J Immunol i60845 Hum Cell er shipment.	ain allele to enforce clonality and monospecif dual B-lymphocytes. The introduction of DNA ATM-dependent repositioning of the other alle RAG complex and recombination of the second is required for all known catalytic activities at recruits the RAG complex to H3K4me3 Application WB WB	

T: 1 (888) 4PTGLAB (1-888-478-4522) (toll free E: proteintech@ptglab.com in USA), or 1(312) 455-8498 (outside USA) W: ptglab.com

Group brand and is not available to purchase from any other manufacturer.

Selected Validation Data



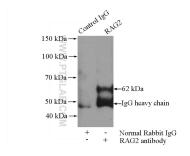


A375 cells were subjected to SDS PAGE followed by western blot with 11825-1-AP (RAG2 antibody) at dilution of 1:300 incubated at room temperature for 1.5 hours.

Immunohistochemical analysis of paraffinembedded human lymphoma using 11825-1-AP (RAG2 antibody) at dilution of 1:50 (under 10x lens).



Immunofluorescent analysis of Hela cells, using RAG2 antibody 11825-1-AP at 1:25 dilution and Rhodamine-labeled goat anti-rabbit IgG (red).



IP result of anti-RAG2 (IP:11825-1-AP, 4ug; Detection:11825-1-AP 1:300) with A375 cells lysate 3600ug.