For Research Use Only

PLCH1 Polyclonal antibody

Catalog Number:19143-1-AP 1 Publications




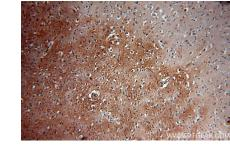
| Basic Information | Catalog Number: 19143-1-AP | GenBank Accession Number: BC113950 GeneID (NCBI): 23007 UNIPROT ID: Q4KWH8 Full Name: phospholipase C, eta 1 Calculated MW: 1655 aa, 185 kDa | | Purification Method: Antigen affinity purification Recommended Dilutions: WB 1:500-1:1000 IHC 1:20-1:200 IF/ICC 1:10-1:100 | |
|----------------------|---|---|---------------|---|--------|
| | Size: 150ul , Concentration: 400 ug/ml by Nanodrop and 147 ug/ml by Bradford method using BSA as the standard; | | | | |
| | Source: Rabbit Isotype: IgG | | | | |
| | | | | | |
| | Immunogen Catalog Number: AG13607 | Observed MW: 185 kDa | | | |
| Applications | Tested Applications: | Positive Cor WB : HEK-29 | | ntrols: | |
| | WB, IHC, IF/ICC, ELISA Cited Applications: | | | 93 cells, SH-SY5Y cells | |
| | WB | IHC : human brain tissue, | | | |
| | Species Specificity: human | IF/ICC : Hela cells, HepG2 cells | | | |
| | Cited Species: human | | | | |
| | Note-IHC: suggested antigen r TE buffer pH 9.0; (*) Alternativ retrieval may be performed w buffer pH 6.0 | vely, antigen | | | |
| Notable Publications | Author Pub | med ID | Journal | | cation |
| | Wei Liu 360 | 16933 | Front Immunol | WB | |
| | | | | | |
| Storage | Storage: Store at -20°C. Stable for one year aft Storage Buffer: PBS with 0.02% sodium azide and 50 | · | 3. | | |

For technical support and original validation data for this product please contact: T: 1 (888) 4PTGLAB (1-888-478-4522) (toll free E: proteintech@ptglab.com in USA), or 1(312) 455-8498 (outside USA) W: ptglab.com

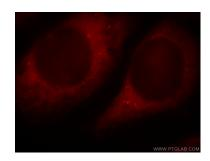
This product is exclusively available under Proteintech Group brand and is not available to purchase from any other manufacturer.

Selected Validation Data





Various lysates were subjected to SDS PAGE followed by western blot with 19143-1-AP (PLCH1 antibody) at dilution of 1:500 incubated at room temperature for 1.5 hours. Immunohistochemical analysis of paraffinembedded human brain using 19143-1-AP (PLCH1 antibody) at dilution of 1:50 (under 10x lens). Immunohistochemical analysis of paraffinembedded human brain using 19143-1-AP (PLCH1 antibody) at dilution of 1:50 (under 40x lens).



Immunofluorescent analysis of Hela cells, using PLCH1 antibody 19143-1-AP at 1:25 dilution and Rhodamine-labeled goat anti-rabbit IgG (red).