### For Research Use Only

# PTGER4 Polyclonal antibody

Catalog Number: 24895-1-AP 14 Publications



**Basic Information** 

Catalog Number: GenBank Accession Number:

24895-1-AP BC101534
Size: GeneID (NCBI):
150ul , Concentration: 400 μg/ml by 5734

Nanodrop and 267 µg/ml by Bradford method using BSA as the standard; P35408

Source: Full Name:

Rabbit prostaglandin E receptor 4 (subtype

Isotype: EP4)

IgG Calculated MW:
Immunogen Catalog Number: 488 aa, 53 kDa
AG19217 Observed MW:

53 kDa

**Applications** 

Tested Applications: WB, IHC, ELISA

Cited Applications:

WB, IHC, IF

Species Specificity: human, mouse, rat Cited Species: human, mouse, rat

Note-IHC: suggested antigen retrieval with TE buffer pH 9.0; (\*) Alternatively, antigen retrieval may be performed with citrate buffer pH 6.0

Positive Controls:

WB: rat brain tissue, HL-60 cells, mouse brain tissue

**Purification Method:** 

WB 1:500-1:1000

IHC 1:50-1:500

Antigen affinity purification

Recommended Dilutions:

IHC: human prostate hyperplasia tissue,

# **Background Information**

PTGER4 (Prostaglandin E2 receptor EP4 subtype, also known as EP4R) is a member of the G-protein coupled receptor family. This protein is one of four receptors identified for prostaglandin E2 (PGE2). May play an important role in regulating renal hemodynamics, intestinal epithelial transport, adrenal aldosterone secretion, and uterine function.

#### **Notable Publications**

Author	Pubmed ID	Journal	Application
Kojiro Nakamura	31329160	J Clin Invest	WB
Xingxing Chen	31297954	J Cell Mol Med	WB
Hu Xu	32641583	JCI Insight	WB

Storage

Storage:

Store at -20°C. Stable for one year after shipment.

Storage Buffer

PBS with 0.02% sodium azide and 50% glycerol pH 7.3.

Aliquoting is unnecessary for -20°C storage


\*\*\* 20ul sizes contain 0.1% BSA

For technical support and original validation data for this product please contact:

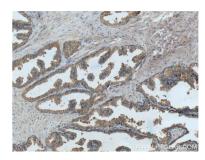
T: 1 (888) 4PTGLAB (1-888-478-4522) (toll free in USA), or 1(312) 455-8498 (outside USA)

E: proteintech@ptglab.com W: ptglab.com This product is exclusively available under Proteintech Group brand and is not available to purchase from any other manufacturer.

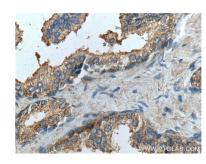
## **Selected Validation Data**



rat brain tissue were subjected to SDS PAGE followed by western blot with 24895-1-AP (PTGER4 Antibody) at dilution of 1:600 incubated at room temperature for 1.5 hours.



Immunohistochemical analysis of paraffinembedded human prostate hyperplasia tissue slide using 24895-1-AP (PTGER4 Antibody) at dilution of 1:200 (under 10x lens).



Immunohistochemical analysis of paraffinembedded human prostate hyperplasia tissue slide using 24895-1-AP (PTGER4 Antibody) at dilution of 1:200 (under 40x lens).