For Research Use Only

HIP14; ZDHHC17 Polyclonal antibody

Catalog Number:30022-1-AP



Purification Method:

WB 1:500-1:3000 IF/ICC 1:50-1:500

Antigen affinity purification

Recommended Dilutions:

Basic Information

Catalog Number: GenBank Accession Number:

30022-1-AP BC050324 GeneID (NCBI): Size: 150ul , Concentration: 700 ug/ml by 23390

Nanodrop: **UNIPROT ID:** Q8IUH5 Rabbit Full Name:

Isotype: zinc finger, DHHC-type containing 17

IgG Calculated MW: Immunogen Catalog Number: 73 kDa AG32654 Observed MW:

70 kDa

Applications

Tested Applications: Positive Controls:

WB, IF/ICC, ELISA WB: A549 cells, HEK-293T cells, Raji cells, U-251 cells,

Species Specificity: mouse brain tissue, rat brain tissue

human, mouse, rat IF/ICC: U2OS cells,

Background Information

ZDHHC17 is a neuronal palmitoyl transferase. Post-translational modification by the lipid palmitate is crucial for the correct targeting and function of many proteins. Polyglutamine expansions of huntingtin protein are responsible for the Huntington neurological disorder. ZDHHC17 gene encodes palmitoyl transferase huntingtin interacting protein (HIP14) which regulates palmitoylation and distribution of hungtingtin. The latter is implicated in the formation of inclusion bodies and enhanced neuronal toxicity. HIP14 was also shown to control neurotransmitter release.

Storage

Storage:

Store at -20°C. Stable for one year after shipment.

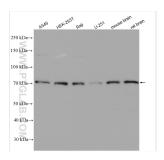
Storage Buffer:

PBS with 0.02% sodium azide and 50% glycerol pH 7.3.

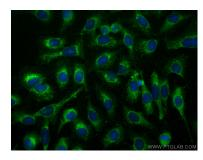
Aliquoting is unnecessary for -20°C storage

*** 20ul sizes contain 0.1% BSA

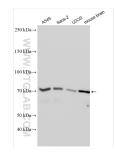
Selected Validation Data



Various lysates were subjected to SDS PAGE followed by western blot with 30022-1-AP (HIP14; ZDHHC17 antibody) at dilution of 1:1500 incubated at room temperature for 1.5 hours.



Immunofluorescent analysis of (-20°C Methanol) fixed U2OS cells using HIP14; ZDHHC17 antibody (30022-1-AP) at dilution of 1:200 and CoraLite®488-Conjugated AffiniPure Goat Anti-Rabbit IgG(H+L).



Various lysates were subjected to SDS PAGE followed by western blot with 30022-1-AP (HIP14; ZDHHC17 antibody) at dilution of 1:4000 incubated at room temperature for 1.5 hours.