For Research Use Only

## ALDH2 Monoclonal antibody

Catalog Number:68237-1-lg Featured Product 2 Publications




Basic Information	Catalog Number: 68237-1-1g	GenBank Accession Number: BC002967	Purification Method: Protein A purification	
	Size: 150ul, Concentration: 1000 ug/ml by Nanodrop; Source: Mouse Isotype: IgG2a	GenelD (NCBI):	CloneNo.:	
		217	2G10F4	
		NIPROT ID: Recommended Dilutions:   05091 WB 1:5000-1:50000		
		P05091 Full Name:	WB 1.5000-1.50000	
		aldehyde dehydrogenase 2 fa (mitochondrial)	amily	
	Immunogen Catalog Number: AG7463	Calculated MW: 56 kDa Observed MW: 50-55 kDa		
Applications	Tested Applications: WB, ELISA	Positive Controls:		
	Cited Applications: WB	WB : mouse liver tissue, rabbit liver tissue, rat live tissue		
	Species Specificity: Human, Mouse, Rat, Rabbit, Pig			
Background Information	Human, Mouse, Rat, Rabbit, Pig Cited Species: mouse Acetaldehyde dehydrogenase is the r metabolism. It mediates NADP+-dep derived acetaldehyde; lipid peroxida neurotransmitters. Genetic variation	endent oxidation of aldehydes tion; and metabolism of cortice in ALDH2 is responsible for ind	ydrogenase in the major pathway of alcohol into acids during detoxification of alcohol- osteroids, biogenic amines and lividual differences in responses to drinking rance and a reduced risk for alcoholism-rela	
	Human, Mouse, Rat, Rabbit, Pig Cited Species: mouse Acetaldehyde dehydrogenase is the r metabolism. It mediates NADP+-dep derived acetaldehyde; lipid peroxida neurotransmitters. Genetic variation alcohol. Thus, the absence of this enz liver disease.	endent oxidation of aldehydes tion; and metabolism of cortice in ALDH2 is responsible for ind yme is linked to alcohol intole	into acids during detoxification of alcohol- osteroids, biogenic amines and lividual differences in responses to drinking rance and a reduced risk for alcoholism-rela	
	Human, Mouse, Rat, Rabbit, Pig Cited Species: mouse Acetaldehyde dehydrogenase is the r metabolism. It mediates NADP+-dep derived acetaldehyde; lipid peroxida neurotransmitters. Genetic variation alcohol. Thus, the absence of this enz liver disease. Author Pub	endent oxidation of aldehydes tion; and metabolism of cortice in ALDH2 is responsible for ind yme is linked to alcohol intole med ID Journal	into acids during detoxification of alcohol- osteroids, biogenic amines and lividual differences in responses to drinking rance and a reduced risk for alcoholism-relar Application	
	Human, Mouse, Rat, Rabbit, Pig Cited Species: mouse Acetaldehyde dehydrogenase is the r metabolism. It mediates NADP+-dep derived acetaldehyde; lipid peroxida neurotransmitters. Genetic variation alcohol. Thus, the absence of this enz liver disease. Author Pub Meng-Yuan Liu 394	endent oxidation of aldehydes tion; and metabolism of cortice in ALDH2 is responsible for ind yme is linked to alcohol intole	into acids during detoxification of alcohol- osteroids, biogenic amines and lividual differences in responses to drinking rance and a reduced risk for alcoholism-relation Application d Res WB	
Background Information Notable Publications	Human, Mouse, Rat, Rabbit, Pig Cited Species: mouse Acetaldehyde dehydrogenase is the r metabolism. It mediates NADP+-dep derived acetaldehyde; lipid peroxida neurotransmitters. Genetic variation alcohol. Thus, the absence of this enz liver disease. Author Pub Meng-Yuan Liu 394	endent oxidation of aldehydes tion; and metabolism of cortice in ALDH2 is responsible for ind yme is linked to alcohol intole med ID Journal 68986 Mol Nutr Food 08533 Arch Biochem er shipment. % glycerol pH 7.3.	into acids during detoxification of alcohol- osteroids, biogenic amines and lividual differences in responses to drinking rance and a reduced risk for alcoholism-relation Application d Res WB	


For technical support and original validation data for this product please contact: T: 1 (888) 4PTGLAB (1-888-478-4522) (toll free E: proteintech@ptglab.com in USA), or 1(312) 455-8498 (outside USA) W: ptglab.com

This product is exclusively available under Proteintech Group brand and is not available to purchase from any other manufacturer.

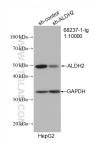
## Selected Validation Data




mouse liver tissue were subjected to SDS PAGE followed by western blot with 68237-1-1g (ALDH2 antibody) at dilution of 1:20000 incubated at room temperature for 1.5 hours.



pig liver tissue were subjected to SDS PAGE followed by western blot with 68237-1-1g (ALDH2 antibody) at dilution of 1:20000 incubated at room temperature for 1.5 hours.



WB result of ALDH2 antibody (68237-1-Ig; 1:10000; incubated at room temperature for 1.5 hours) with sh-Control and sh-ALDH2 transfected HepG2 cells.



250 kDa + 150 kDa + 100 kDa + 100 kDa + 70 kDa + 40 kDa + 40 kDa + 30 kDa +

rabbit liver tissue were subjected to SDS PAGE followed by western blot with 68237-1-1g (ALDH2 antibody) at dilution of 1:20000 incubated at room temperature for 1.5 hours.

rat liver tissue were subjected to SDS PAGE followed by western blot with 68237-1-1g (ALDH2 antibody) at dilution of 1:20000 incubated at room temperature for 1.5 hours.