For Research Use Only

## NeutraKine® IL-6 Mouse McAb

Catalog Number:69001-1-lg 10 Publications




Basic Information	Catalog Number: 69001-1-lg Size: 100ug Source: Mouse Isotype:	GeneID (N 3569 ENSEMBL ENSGOOO Full Name	Gene ID: 00136244	Purification Method: Protein G purification CloneNo.: 4G3E6 Recommended Dilutions: Neutralization: 1:10-1:100 IHC: 1:50-1:500	
	IgG1 Immunogen Catalog Number: HZ-1019				
Applications	Tested Applications: IHC, Neutralization, ELISA		Positive Controls: Neutralization : hybridoma,		
	Cited Applications: IF, Neutralization, ELISA		IHC : human tonsillitis tissue,		
	Species Specificity: human Cited Species: human, rat				
	Note-IHC: suggested antigen retrieval with TE buffer pH 9.0; (*) Alternatively, antigen retrieval may be performed with citrate buffer pH 6.0				
Background Information	Interleukin-6 (IL-6) is an interleukin that acts as both a pro-inflammatory and anti-inflammatory cytokine. IL-6 protein is secreted by a variety of cell types including T cells and macrophages as phosphorylated and variably glycosylated molecule. IL-6 plays an essential role in the final differentiation of B-cells into Ig-secreting cells involved in lymphocyte and monocyte differentiation. It induces myeloma and plasmacytoma growth and induc nerve cells differentiation Acts on B-cells, T-cells, hepatocytes, hematopoietic progenitor cells and cells of the C IL-6 is also considered a myokine, a cytokine produced from muscle, and is elevated in response to muscle contraction. IL-6 has been shown to interact with interleukin-6 receptor and glycoprotein 130. Additionally, IL-6 i involved in hematopoiesis, bone metabolism, and cancer progression, and has been defined an essential role in directing transition from innate to acquired immunity.				
	This antibody can be used to r	neutralize the bioa	ctivity of IL-6.		
Notable Publications	Author	Pubmed ID	Journal	Application	
	Yao Zhang	36356714	Free Radic Biol Med	ELISA	
	Yuan-Yuan Wei	35687911	Biomed Pharmacoth	er Neutralization	
	Wentao Liu	35342353	Int J Biol Sci	Neutralization	
Storage	reconstitution we recommend term. Repeated freeze thaw cy Storage Buffer: Sterile PBS, pH7.4	I that the solution of cles should be avo	an be stored at (4°C) for s	red between (-20°C) and (-80°C). Upon short term or at (-20°C) to (-80°C) for long products.	
	Aliquoting is unnecessary for	-20°C storage			
*** 20ul sizes contain 0.1% BSA	Audoung is uniccessury for	20 C Stoldge			

T: 1 (888) 4PTGLAB (1-888-478-4522) (toll free in USA), or 1(312) 455-8498 (outside USA)


E: proteintech@ptglab.com W: ptglab.com

Group brand and is not available to purchase from any other manufacturer.


## Selected Validation Data



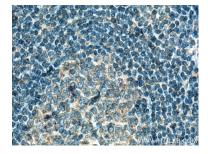
Recombinant human IL-6 (Cat.NO. HZ-1019) stimulates proliferation of hybridoma (Proteintech mouse anti-GST clone 3G12B10) in a dosedependent manner (blue curve, refer to bottom Xleft Y axis). The activity of human IL-6 (1 ng/mL HZ-1019) is neutralized by mouse anti-human IL-6 monoclonal antibody 69001-1-Ig at serial dose (red curve, refer to top X-right Y axis). The ND50 is typically 10-30 ng/mL



Recombinant human IL-6 (Cat.NO. HZ-1019) stimulates proliferation of hybridoma (Proteintech mouse anti-GST clone 3G12B10) in a dose-dependent manner (blue curve, refer to bottom X-left Y axis). The activity of human IL-6 (1 ng/mL HZ-1019) is neutralized by mouse anti-human IL-6 monoclonal antibody 69001-1-1g at serial dose (red curve, refer to top X-right Y axis). The ND50 is typically 3-15 ng/mL The NeutraControl mouse anti-human IL-6 monoclonal antibody



Immunohistochemical analysis of paraffinembedded human tonsillitis tissue slide using 69001-1-Ig (NeutraKine® IL-6 antibody) at dilution of 1:200 (under 10x lens). Heat mediated antigen retrieval with Tris-EDTA buffer (pH 9.0).



Immunohistochemical analysis of paraffinembedded human tonsillitis tissue slide using 69001-1-1g (NeutraKine® IL-6 antibody) at dilution of 1:200 (under 40x lens). Heat mediated antigen retrieval with Tris-EDTA buffer (pH 9.0).