For Research Use Only

ATF6 Recombinant antibody

Catalog Number:82278-1-RR Featured Product

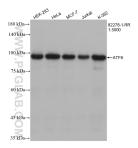


Basic Information	Catalog Number: 82278-1-RR	GenBank Accession Number: BC014969	Purification Method: Protein A purification			
	Size: 100ul , Concentration: 500 ug/ml by Nanodrop; Source: Rabbit Isotype: IgG Immunogen Catalog Number: AG21456	UNIPROT ID: P18850 Full Name: activating transcription factor 6 Calculated MW: 75 kDa	CloneNo.: 208 Recommended Dilutions: WB 1:2000-1:10000 IP 0.5-4.0 ug for 1.0-3.0 mg of total protein lysate			
				Observed MW: 90-100 kDa		
				Applications	Tested Applications: WB, IP, ELISA Species Specificity: human	Positive Co
		WB : HEK-29 cells, K-562				93 cells, HeLa cells, MCF-7 cells, Jurkat cells
IP : HeLa ce	lls,					
Background Information	activating unfolded protein response element (ERSE) (5'-CCAAT-N(9)-CCA binding of NF-Y to ERSE. Could also b unfolded protein response an approx domain is released by proteolysis. Th The fully glycosylated form of ATF6, denaturing SDS-gels, in part because	target genes. Binds DNA on the 5'-C C[GA]-3') and of ERSE II (5'-ATTGG-N e involved in activation of transcrip imative 50 kDa fragment containing he cleavage seems to be performed a 670 amino acid protein, exhibits a of the glycosylated modifications. A ly as a glycosylated protein. Differe	tion by the serum response factor. During the cytoplasmic transcription factor sequentially by site-1 and site-2 proteases n electrophoretic mobility of ~90 kDa in .TF6 has 3 consensus sites for N-linked ntially glycosylated ATF6 forms may resu			
Background Information	activating unfolded protein response element (ERSE) (5'-CCAAT-N(9)-CCA binding of NF-Y to ERSE. Could also b unfolded protein response an approx domain is released by proteolysis. Th The fully glycosylated form of ATF6, denaturing SDS-gels, in part because glycosylation and exists constitutive	target genes. Binds DNA on the 5'-C C[GA]-3') and of ERSE II (5'-ATTGG-N e involved in activation of transcrip imative 50 kDa fragment containing the cleavage seems to be performed of a 670 amino acid protein, exhibits a of the glycosylated modifications. A ly as a glycosylated protein. Differe tment (PMID:15804611) (PMID:14699 er shipment.	CAC[GA]-3'half of the ER stress response -CCACG-3'). Binding to ERSE requires tion by the serum response factor.During the cytoplasmic transcription factor sequentially by site-1 and site-2 proteases n electrophoretic mobility of ~90 kDa in .TF6 has 3 consensus sites for N-linked ntially glycosylated ATF6 forms may resu			


For technical support and original validation data for this product please contact: T: 1 (888) 4PTGLAB (1-888-478-4522) (toll free E: proteintech@ptglab.com in USA), or 1(312) 455-8498 (outside USA) W: ptglab.com

This product is exclusively available under Proteintech Group brand and is not available to purchase from any other manufacturer.


Selected Validation Data



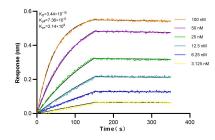
Various lysates were subjected to SDS PAGE followed by western blot with 82278-1-RR (ATF6 antibody) at dilution of 1:5000 incubated at room temperature for 1.5 hours.



WB result of ATF6 antibody (82278-1-RR; 1:6000; incubated at room temperature for 1.5 hours) with sh-Control and sh-ATF6 transfected HeLa cells.



IP result of anti-ATF6 (IP:82278-1-RR, 4ug; Detection:82278-1-RR 1:2000) with HeLa cells lysate 1280 ug.



Biolayer interferometry (BLl) kinetic assays of 82278-1-RR against Human ATF6 were performed. The affinity constant is 0.344 nM.