For Research Use Only

CoraLite® Plus 488-conjugated SERPINB9 Monoclonal antibody

Catalog Number: CL488-67950

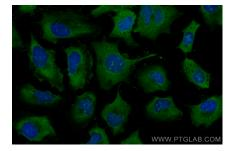


Basic Information	Catalog Number: CL488-67950	GenBank Accession Number: BC002538	Purification Method: Protein G purification				
	Size: 100ul , Concentration: 1000 ug/ml by Nanodrop; Source: Mouse Isotype: IgG1 Immunogen Catalog Number: AG6719	GenelD (NCBI): 5272	CloneNo.: 2H9D2				
		UNIPROT ID: P50453 Full Name: serpin peptidase inhibitor, clade B (ovalbumin), member 9 Calculated MW: 42 kDa	Recommended Dilutions: IF/ICC 1:50-1:500 Excitation/Emission maxima wavelengths: 493 nm / 522 nm				
				Observed MW: 38 kDa			
				Applications	Tested Applications: IF/ICC, FC (Intra)	Positive Controls: IF/ICC : HeLa cells, C6 cells	
					Species Specificity: human, mouse, rat		
		Background Information	SERPINB9, also named as PI-9, belongs to the serpin family. SERPINB9 is an intracellular inhibitor of granzyme B (grB) that protects cytotoxic lymphocytes from grB-mediated death. It has a nucleo-cytoplasmic distribution and is produced in CD8+ T cells and natural killer cells (PMID: 28024184). Also, SERPINB9 is expressed by vascular SMCs and endothelial cells to avoid GZB-induced apoptosis (PMID: 28743062). The molecular weight of SERPINB9 is 42 kDa.				
Storage	Storage: Store at -20°C. Avoid exposure to ligh Storage Buffer: PBS with 50% Glycerol, 0.05% Proclin Aliquoting is unnecessary for -20°C s	n300, 0.5% BSA, pH 7.3.					


For technical support and original validation data for this product please contact:T: 1 (888) 4PTGLAB (1-888-478-4522) (toll free
in USA), or 1(312) 455-8498 (outside USA)E: proteintech@ptglab.comW: ptglab.comW: ptglab.com

This product is exclusively available under Proteintech Group brand and is not available to purchase from any other manufacturer.

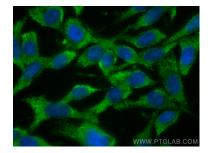
Selected Validation Data



Immunofluorescent analysis of (-20°C Ethanol) fixed HeLa cells using CoraLite® Plus 488 SERPINB9 antibody (CL488-67950, Clone: 2H9D2) at dilution of 1:200.



1X10⁶ K-562 cells were intracellularly stained with 0.4 ug CoraLite® Plus 488 Anti-Human SERPINB9 (CL488-67950, Clone:2H9D2) (red), or 0.4 ug Control Antibody. Cells were fixed with 4% PFA and permeabilized with Flow Cytometry Perm Buffer (PF00011-C).



Immunofluorescent analysis of (-20°C Ethanol) fixed C6 cells using CoraLite® Plus 488 SERPINB9 antibody (CL488-67950, Clone: 2H9D2) at dilution of 1:200.