For Research Use Only

CoraLite® Plus 555-conjugated VAPB Polyclonal antibody



Purification Method:

wavelengths: 554 nm / 570 nm

Antigen affinity purification

Excitation/Emission maxima

Catalog Number: CL555-14477

Featured Product

Basic Information

Catalog Number: GenBank Accession Number:

CL555-14477 BC001712 GeneID (NCBI):

100ul , Concentration: 1000 $\mu g/ml$ by 9217 Nanodrop:

UNIPROT ID: 095292 Rabbit Full Name:

Isotype: VAMP (vesicle-associated membrane protein)-associated protein B and C IgG

Immunogen Catalog Number: Calculated MW: AG5857 27 kDa

> Observed MW: 27 kDa

Applications

Tested Applications:

FC (Intra)

Species Specificity: human, mouse, rat

Background Information

Vesicle-associated membrane protein-associated protein B (VAPB) is an integral membrane protein localized to the endoplasmic reticulum (ER) membrane. VAPB has been implicated in various cellular processes, including ER stress, the unfolded protein response (UPR) and calcium homeostasis regulation. The mutations in the gene of VAPB cause amyotrophic lateral sclerosis 8 (ALS8) and some other related forms of motor neuron disease including late onset spinal muscular atrophy.

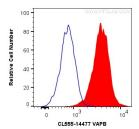
Storage

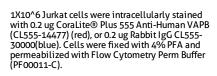
Store at -20°C. Avoid exposure to light. Stable for one year after shipment.

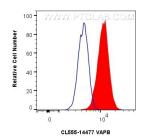
PBS with 50% Glycerol, 0.05% Proclin300, 0.5% BSA, pH 7.3.

Aliquoting is unnecessary for -20°C storage

Selected Validation Data







1x10^6 HepG2 cells were intracellularly stained with 0.4 ug CoraLite® Plus 555-conjugated VAPB Polyclonal antibody (CL555-14477)(red), or 0.4 ug CoraLite®555-conjugated Rabbit IgG control Rabbit PolyAb (CL555-30000) (blue). Cells were fixed with 4% PFA and permeabilized with Flow Cytometry Perm Buffer (PF00011-C).