

Expanded Catalog

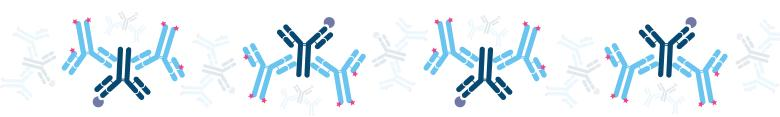
Secondary Antibodies



Proteintech offers a growing portfolio of secondary antibodies.

- High quality ensuring lot-to-lot consistency
- High specificity and sensitivity
- Available for a range of applications

Highly cited in more than 8,500 publications



Species Reactivities

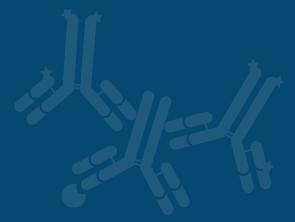
- Anti-mouse
- Anti-rabbit
- Anti-goat
- Anti-rat
- Anti-human
- Anti-chicken
- Anti-guinea pig
- Anti-horse
- Anti-sheep
- Anti-swine

Conjugates

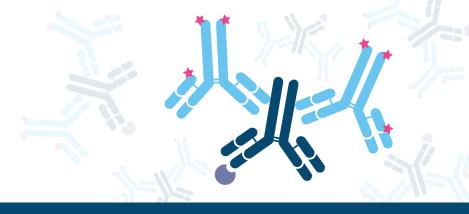
- Alexa Fluor® 488
- Alexa Fluor® 568
- Alexa Fluor® 647
- AMCA
- ✓ AP
- Biotin
- CoraLite® 488
- CoraLite® 594
- CoraLite® 647
- ✓ Cy3
- ✓ FITC
- HRP
- R-PE
- ✓ TRITC

Applications

- Western Blot
- Immunofluorescence
- Immunohistochemistry
- ELISA
- Flow Cytometry







Selected Proteintech secondary antibodies suitable for Western Blot, Immunofluorescence, Immunohistochemistry, ELISA and Flow Cytometry:

Goat anti-mouse

AMCA, AP, Biotin, CoraLite® 488, CoraLite® 594, Cy3, FITC, HRP, TRITC

Goat anti-rabbit

AMCA, AP, Biotin, CoraLite® 488, CoraLite® 594, Cy3, FITC, HRP, R-PE, TRITC

Goat anti-human

AP, Biotin, FITC, HRP, TRITC

Goat anti-rat

AP, Biotin, FITC, HRP, TRITC

Donkey anti-mouse

AP, Biotin, CoraLite® 488, CoraLite® 594, FITC, HRP, R-PE

Donkey anti-rabbit

AP, Biotin, CoraLite® 488, CoraLite® 594, FITC, HRP

Donkey anti-human

AP, Biotin, HRP, TRITC

Donkey anti-rat

AP, HRP

Alpaca anti-mouse

Alexa Fluor® 488, Alexa Fluor® 568, Alexa Fluor® 647

Alpaca anti-rabbit

Alexa Fluor® 488, Alexa Fluor® 568, Alexa Fluor® 647

Alpaca anti-human

Alexa Fluor® 488, Alexa Fluor® 568, Alexa Fluor® 647

Rabbit anti-goat

AMCA, Biotin, Cy3, FITC, HRP, TRITC



To view our full list of available secondary antibodies **visit ptglab.com** or scan the QR code.

Donkey anti-goat

AMCA, AP, Biotin, Cy3, FITC, HRP, R-PE, TRITC