#### For Research Use Only

# IFITM2 Polyclonal antibody

Catalog Number: 12769-1-AP

Featured Product

41 Publications



**Basic Information** 

Catalog Number: GenBank Accession Number:

12769-1-AP BC009696
Size: GeneID (NCBI):

150ul , Concentration: 350 ug/ml by 10581
Nanodrop and 133 ug/ml by Bradford UNIPROT ID: method using BSA as the standard; 001629

method using BSA as the standard; Q01629
Source: Full Name:

Rabbit interferon induced transmembrane

Isotype: protein 2 (1-8D)
IgG Calculated MW:
Immunogen Catalog Number: 132 aa, 15 kDa
AG3451 Observed MW:
15-17 kDa

Purification Method:

Antigen affinity purification
Recommended Dilutions:

WB 1:2000-1:10000 IP 0.5-4.0 ug for 1.0-3.0 mg of total

protein lysate IHC 1:20-1:200 IF/ICC 1:50-1:500

**Applications** 

**Tested Applications:** 

WB, IHC, IF/ICC, IP, ELISA

Cited Applications: WB, IHC, IF, IP

Species Specificity: human, mouse

Cited Species: human, mouse, pig

Note-IHC: suggested antigen retrieval with TE buffer pH 9.0; (\*) Alternatively, antigen retrieval may be performed with citrate buffer pH 6.0 Positive Controls:

WB: A549 cells, HepG2 cells, SKOV-3 cells, MCF-7 cells

IP: HepG2 cells,

IHC: human breast cancer tissue, mouse brain tissue

IF/ICC : HeLa cells,

### **Background Information**

IFITM2, also named as 1-8D, belongs to the CD225 family. It is an IFN-induced antiviral protein that mediates cellular innate immunity to at least three major human pathogens, namely influenza A H1N1 virus, West Nile virus (WNV), and dengue virus, by inhibiting the early steps of replication. IFITM2 induces cell cycle arrest and mediates apoptosis by caspase activation and in p53-independent manner. It is overexpressed in colon carcinoma. IFITM2 is a novel pro-apoptotic gene that will provide new insights into the regulated cellular pathways to death. IFITM proteins are recently identified as viral restriction factors that inhibit infection mediated by the influenza A virus (IAV) hemagglutinin (HA) protein. Also they serve as important components of the innate immune system to restrict HIV-1 infection. Catalog#12769-1-AP is a rabbit polyclonal antibody produced with full-length of human IFITM2.

#### **Notable Publications**

Author	Pubmed ID	Journal	Application
Florian Wrensch	25256397	Viruses	WB
Wei Zhang	25228491	J Gen Virol	WB, IF
Jinsun Kim	33209202	Anim Cells Syst (Seoul)	WB

Storage

Storage:

Store at -20°C. Stable for one year after shipment.

Storage Buffer

PBS with 0.02% sodium azide and 50% glycerol pH 7.3.

Aliquoting is unnecessary for  $-20^{\circ} \text{C}$  storage


\*\*\* 20ul sizes contain 0.1%BSA

For technical support and original validation data for this product please contact:

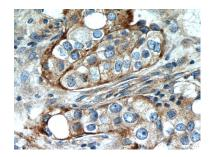
T: 1 (888) 4PTGLAB (1-888-478-4522) (toll free in USA), or 1(312) 455-8498 (outside USA)

E: proteintech@ptglab.com W: ptglab.com This product is exclusively available under Proteintech Group brand and is not available to purchase from any other manufacturer.

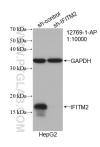
## **Selected Validation Data**



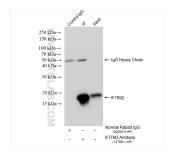
Various lysates were subjected to SDS PAGE followed by western blot with 12769-1-AP (IFITM2 antibody) at dilution of 1:5000 incubated at room temperature for 1.5 hours.



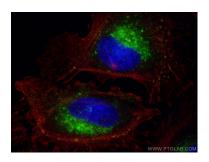
Immunohistochemical analysis of paraffinembedded human breast cancer slide using 12769-1-AP (IFITM2 Antibody) at dilution of 1:50.



WB result of IFITM2 antibody (12769-1-AP; 1:10000; incubated at room temperature for 1.5 hours) with sh-Control and sh-IFITM2 transfected HepG2 cells.



IP result of anti-IFITM2 (IP:12769-1-AP, 4ug; Detection:12769-1-AP 1:3000) with HepG2 cells lysate 1000 ug.



Immunofluorescent analysis of (-20°C Ethanol) fixed HeLa cells using IFITM2 antibody (12769-1-AP) at dilution of 1:200 and Multi-rAb CoraLite ® Plus 488-Goat Anti-Rabbit Recombinant Secondary Antibody (H+L) (RGAR002), CL594-phalloidin (red).