For Research Use Only

COASY Polyclonal antibody

Catalog Number: 12991-1-AP 1 Publications




Basic Information	Catalog Number: 12991-1-AP	GenBank Accession Nu BC020985	mber:	Purification Method: Antigen affinity purification	
	Size:	GenelD (NCBI):		Recommended Dilutions:	
	150ul, Concentration: 750 ug/ml by	80347		WB 1:500-1:3000	
	Nanodrop and 500 ug/ml by Bradford method using BSA as the standard;	ONTROTTD.		IP 0.5-4.0 ug for 1.0-3.0 mg of total protein lysate	
	Source:	Q13057 Full Name:		IHC 1:20-1:200 IF/ICC 1:50-1:500	
	Rabbit	Coenzyme A synthase			
	Isotype: IgG	Calculated MW: 564 aa, 62 kDa			
	Immunogen Catalog Number: AG3651	Observed MW: 62 kDa			
Applications	Tested Applications:		Positive Controls:		
	WB, IHC, IF/ICC, IP, ELISA		WB : HeLa cells, HEK-293 cells		
	Cited Applications: WB		IP : HeLa cell	cells,	
	Species Specificity:		IHC : human	HC : human colon cancer tissue,	
	human, mouse, rat		IF/ICC : HeLa	C : HeLa cells,	
	Cited Species: rat				
	Note-IHC: suggested antigen retrieval with TE buffer pH 9.0; (*) Alternatively, antigen retrieval may be performed with citrate buffer pH 6.0				
	retrieval may be performed w				
Background Information	retrieval may be performed w buffer pH 6.0 Bifunctional coenzyme A synthase (C steps of the CoA biosynthetic pathwa adenylyltransferase, coded by the co by the coaE domain. May act as a poin erythroid maturation and identified u	ith citrate OASY) is a bifunctional y. The fourth reaction is aD domain; the fifth reac nt of CoA biosynthesis re upstream and downstrea	catalyzed by ction is cataly egulation. It w m metabolite	the phosphopantetheine zed by the dephospho-CoA kinase, coc vas reported that having a key role in s of COASY as a potential treatment fo	
	retrieval may be performed w buffer pH 6.0 Bifunctional coenzyme A synthase (C steps of the CoA biosynthetic pathwa adenylyltransferase, coded by the co by the coaE domain. May act as a poin erythroid maturation and identified u anemia in patients with MDS-RS (PMI	ith citrate OASY) is a bifunctional y. The fourth reaction is aD domain; the fifth reac nt of CoA biosynthesis re ipstream and downstrea D: 36857430). COASY ha	catalyzed by ction is cataly egulation. It w m metabolite as 2 isoforms	zed by the dephospho-CoA kinase, coo vas reported that having a key role in is of COASY as a potential treatment fo with molecular weights of 62 and 65 k	
Background Information	retrieval may be performed w buffer pH 6.0 Bifunctional coenzyme A synthase (C steps of the CoA biosynthetic pathwa adenylyltransferase, coded by the co- by the coaE domain. May act as a poin erythroid maturation and identified u anemia in patients with MDS-RS (PMI Author Pub	ith citrate OASY) is a bifunctional y. The fourth reaction is aD domain; the fifth reac nt of CoA biosynthesis re upstream and downstrea D: 36857430). COASY ha med ID Journal	catalyzed by ction is cataly egulation. It w m metabolite as 2 isoforms	the phosphopantetheine zed by the dephospho-CoA kinase, coc vas reported that having a key role in s of COASY as a potential treatment for with molecular weights of 62 and 65 k	
	retrieval may be performed w buffer pH 6.0 Bifunctional coenzyme A synthase (C steps of the CoA biosynthetic pathwa adenylyltransferase, coded by the co- by the coaE domain. May act as a poin erythroid maturation and identified u anemia in patients with MDS-RS (PMI Author Pub	ith citrate OASY) is a bifunctional y. The fourth reaction is aD domain; the fifth reac nt of CoA biosynthesis re upstream and downstrea D: 36857430). COASY ha med ID Journal	catalyzed by ction is cataly egulation. It w m metabolite as 2 isoforms	the phosphopantetheine zed by the dephospho-CoA kinase, coc /as reported that having a key role in is of COASY as a potential treatment fo with molecular weights of 62 and 65 k	
	retrieval may be performed w buffer pH 6.0 Bifunctional coenzyme A synthase (C steps of the CoA biosynthetic pathwa adenylyltransferase, coded by the co- by the coaE domain. May act as a poin erythroid maturation and identified u anemia in patients with MDS-RS (PMI Author Pub Han-Qing Pang 295 Storage: Storage Storage Storage Buffer:	ith citrate OASY) is a bifunctional y. The fourth reaction is aD domain; the fifth reach nt of CoA biosynthesis re pstream and downstrea D: 36857430). COASY ha med ID Journal 51975 Front Pl er shipment.	catalyzed by ction is cataly egulation. It w m metabolite as 2 isoforms	the phosphopantetheine zed by the dephospho-CoA kinase, coa vas reported that having a key role in s of COASY as a potential treatment fr with molecular weights of 62 and 65 k Application	
Notable Publications	retrieval may be performed w buffer pH 6.0 Bifunctional coenzyme A synthase (C steps of the CoA biosynthetic pathwa adenylyltransferase, coded by the co- by the coaE domain. May act as a poin erythroid maturation and identified u anemia in patients with MDS-RS (PMI Author Pub Han-Qing Pang 295 Storage: Store at -20°C. Stable for one year after	ith citrate OASY) is a bifunctional y. The fourth reaction is aD domain; the fifth reach nt of CoA biosynthesis re pstream and downstrea D: 36857430). COASY ha med ID Journal 51975 Front Pl er shipment. % glycerol pH 7.3.	catalyzed by ction is cataly egulation. It w m metabolite as 2 isoforms	the phosphopantetheine zed by the dephospho-CoA kinase, coa vas reported that having a key role in s of COASY as a potential treatment f with molecular weights of 62 and 65 k Application	

For technical support and original validation data for this product please contact: T: 1 (888) 4PTGLAB (1-888-478-4522) (toll free E: proteintech@ptglab.com in USA), or 1(312) 455-8498 (outside USA) W: ptglab.com

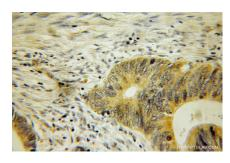
This product is exclusively available under Proteintech Group brand and is not available to purchase from any other manufacturer.

Selected Validation Data

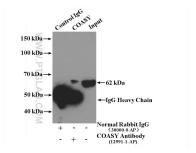
1.5 hours.



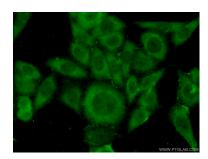
HeLa cells were subjected to SDS PAGE followed by western blot with 12991-1-AP (COASY antibody) at dilution of 1:500 incubated at room temperature for



Immunohistochemical analysis of paraffinembedded human colon cancer using 12991-1-AP (COASY antibody) at dilution of 1:100 (under 10x lens).



IP result of anti-COASY (IP:12991-1-AP, 4ug; Detection:12991-1-AP 1:500) with HeLa cells lysate 3200ug.



Immunofluorescent analysis of (-20°C Ethanol) fixed HeLa cells using 12991-1-AP (COASY antibody) at dilution of 1:50 and Alexa Fluor 488conjugated Goat Anti-Rabbit IgG(H+L).