For Research Use Only

FSCN3 Polyclonal antibody

Catalog Number: 13536-1-AP



Purification Method:

WB 1:500-1:1000

IHC 1:20-1:200 IF/ICC 1:200-1:800

Antigen affinity purification

Recommended Dilutions:

Basic Information

Catalog Number:

13536-1-AP BC035606 GeneID (NCBI): Size:

150ul, Concentration: 300 ug/ml by Nanodrop and 167 ug/ml by Bradford UNIPROT ID: method using BSA as the standard;

Source: Full Name:

Rabbit fascin homolog 3, actin-bundling Isotype: protein, testicular (Strongylocentrotus

Q9NQT6

purpuratus) Immunogen Catalog Number: Calculated MW: AG4459 498 aa, 57 kDa

> Observed MW: 57 kDa

GenBank Accession Number:

Applications

Storage

Tested Applications:

WB, IHC, IF/ICC, ELISA

Species Specificity:

human, mouse, rat

Note-IHC: suggested antigen retrieval with TE buffer pH 9.0; (*) Alternatively, antigen retrieval may be performed with citrate

buffer pH 6.0

Store at -20°C. Stable for one year after shipment.

Storage Buffer:

PBS with 0.02% sodium azide and 50% glycerol pH 7.3.

Aliquoting is unnecessary for -20°C storage

*** 20ul sizes contain 0.1% BSA

Positive Controls:

WB: PC-3 cells,

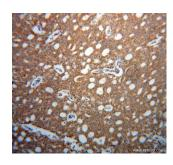
IHC: human prostate cancer tissue,

IF/ICC: PC-3 cells,

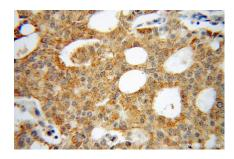
Selected Validation Data



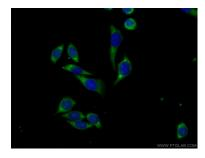
PC-3 cells were subjected to SDS PAGE followed by western blot with 13536-1-AP (FSCN3 antibody) at dilution of 1:800 incubated at room temperature for



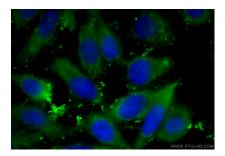
Immunohistochemical analysis of paraffinembedded human prostate cancer using 13536-1-AP (FSCN3 antibody) at dilution of 1:50 (under 10x lens)



Immunohistochemical analysis of paraffinembedded human prostate cancer using 13536-1-AP (FSCN3 antibody) at dilution of 1:50 (under 40x lens).



Immunofluorescent analysis of (-20°C Ethanol) fixed PC-3 cells using 13536-1-AP (FSCN3 antibody) at dilution of 1:50 and Alexa Fluor 488-conjugated AffiniPure Goat Anti-Rabbit IgG(H+L).



Immunofluorescent analysis of (-20°C Ethanol) fixed PC-3 cells using FSCN3 antibody (13536-1-AP) at dilution of 1:400 and Multi-rAb CoraLite ® Plus 488-Goat Anti-Rabbit Recombinant Secondary Antibody (H+L) (RGAR002).