## For Research Use Only

## BRUNOL5 Polyclonal antibody

Size:

Rabbit

Catalog Number: 13557-1-AP



**Basic Information** 

Catalog Number: GenBank Accession Number:

13557-1-AP BC028101 GeneID (NCBI):

150ul , Concentration: 450 ug/ml by 60680 Nanodrop: **UNIPROT ID:** Q8N6W0

Isotype: bruno-like 5, RNA binding protein

(Drosophila) IgG Immunogen Catalog Number: Calculated MW: 485 aa, 52 kDa AG4416 Observed MW:

52 kDa

Full Name:

**Applications** 

**Tested Applications:** WB, IHC, IF/ICC, ELISA

Species Specificity: human, mouse, rat

Note-IHC: suggested antigen retrieval with TE buffer pH 9.0; (\*) Alternatively, antigen retrieval may be performed with citrate

buffer pH 6.0

**Purification Method:** 

Antigen affinity purification Recommended Dilutions:

WB 1:500-1:2000 IHC 1:50-1:500 IF/ICC 1:200-1:800

Positive Controls:

WB: HeLa cells, U-251 cells

IHC: mouse brain tissue, human gliomas tissue, rat

brain tissue

IF/ICC: U-87 MG cells.

## **Background Information**

BRUNOL5, also named CELF5, is a 485 amino acid protein, which belongs to the CELF/BRUNOL family. BRUNOL5 is expressed in the brain and localizes in the nucleus. BRUNOL5 is an RNA-binding protein implicated in the regulation of pre-mRNA alternative splicing and mediates exon inclusion and/or exclusion in pre-mRNA that are subject to tissue-specific and developmentally regulated alternative splicing. BRUNOL5 specifically activates exon 5 inclusion of cardiac isoforms of TNNT2 during heart remodeling at the juvenile to adult transition. BRUNOL5 exists in two isoforms with MV 52 and 45 kDa.

Storage

Storage:

Store at -20°C. Stable for one year after shipment.

Storage Buffer:

PBS with 0.02% sodium azide and 50% glycerol pH 7.3.

Aliquoting is unnecessary for -20°C storage


\*\*\* 20ul sizes contain 0.1% BSA

in USA), or 1(312) 455-8498 (outside USA)

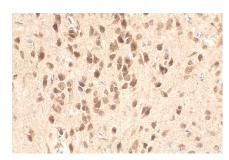
E: proteintech@ptglab.com W: ptglab.com

This product is exclusively available under Proteintech Group brand and is not available to purchase from any other manufacturer.

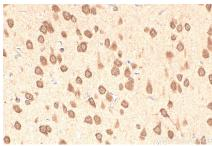
## **Selected Validation Data**



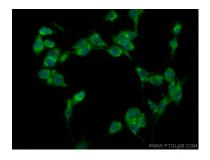
Various lysates were subjected to SDS PAGE followed by western blot with 13557-1-AP (BRUNOL5 antibody) at dilution of 1:1000 incubated at room temperature for 1.5 hours.



Immunohistochemical analysis of paraffinembedded mouse brain tissue slide using 13557-1-AP (BRUNOL5 antibody) at dilution of 1:200 (under 40x lens). Heat mediated antigen retrieval with Tris-EDTA buffer (pH 9.0).



Immunohistochemical analysis of paraffinembedded rat brain tissue slide using 13557-1-AP (BRUNOL5 antibody) at dilution of 1:200 (under 40x lens). Heat mediated antigen retrieval with Tris-EDTA buffer (pH 9.0).



Immunofluorescent analysis of (-20°C Ethanol) fixed U-87 MG cells using BRUNOL5 antibody (13557-1-AP) at dilution of 1:400 and CoraLite®488-Conjugated Goat Anti-Rabbit IgG(H+L) (SA00013-2).