## For Research Use Only

## Calsequestrin 1 Polyclonal antibody

Catalog Number: 16819-1-AP



## Catalog Number: GenBank Accession Number: **Purification Method: Basic Information** 16819-1-AP BC022289 Antigen affinity purification GenelD (NCBI): Size: 150ul , Concentration: 133 µg/ml by 844 Bradford method using BSA as the UNIPROT ID: standard; P31415 Source: Full Name: Rabbit calsequestrin 1 (fast-twitch, skeletal Isotype: muscle) IgG Calculated MW: Immunogen Catalog Number: 390 aa, 45 kDa AG10362 **Applications Tested Applications:** IHC, ELISA **Species Specificity:** human Storage


\*\*\* 20ul sizes contain 0.1% BSA

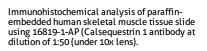
Storage: Store at -20°C. Stable for one year after shipment. Storage Buffer: PBS with 0.02% sodium azide and 50% glycerol pH 7.3. Aliquoting is unnecessary for -20°C storage


For technical support and original validation data for this product please contact:T: 1 (888) 4PTGLAB (1-888-478-4522) (toll freeE: proteintech@ptglab.comin USA), or 1(312) 455-8498 (outside USA)W: ptglab.com

This product is exclusively available under Proteintech Group brand and is not available to purchase from any other manufacturer.

## Selected Validation Data







Immunohistochemical analysis of paraffinembedded human skeletal muscle tissue slide using 16819-1-AP (Calsequestrin 1 antibody at dilution of 1:50 (under 40x lens).