For Research Use Only

## GATC Polyclonal antibody Catalog Number:23183-1-AP



Basic Information	23183-1-AP	BC107145	Antigen Affinity purified	
	Size: 150ul, Concentration: 300 ug/ml by Nanodrop and 173 ug/ml by Bradford method using BSA as the standard; Source: Rabbit	043716 Full Name:	Recommended Dilutions: IP 0.5-4.0 ug for 1.0-3.0 mg of total protein lysate IHC 1:50-1:500	
				Isotype: IgG
	Immunogen Catalog Number: AG19713			
		Observed MW: 15 kDa		
	Applications	Tested Applications:	Positive Controls:	
IP, IHC, ELISA Species Specificity: human, mouse			IP : mouse liver tissue, IHC : human liver tissue, human appendicitis tissue	
Note-IHC: suggested antigen retrieval with TE buffer pH 9.0; (*) Alternatively, antigen retrieval may be performed with citrate buffer pH 6.0				
Background Informatio	GATC encodes a subunit of the glutamyl-tRNA(Gln) amidotransferase protein complex (GatCAB), which plays a role in aminoacylation of mitochondrial glutaminyl mt-tRNA. The complex plays an role in mitochondrial translation and protein synthesis (PubMed: 30283131).			
Storage	Storage: Store at -20°C. Stable for one year aftr Storage Buffer: PBS with 0.02% sodium azide and 50'			
*** 20ul sizes contain 0.1% BSA	Aliquoting is unnecessary for -20 $^{\circ}$ C s	torage		

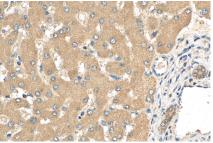
For technical support and original validation data for this product please contact:T: 1 (888) 4PTGLAB (1-888-478-4522) (toll freeE: proteintech@ptglab.comin USA), or 1(312) 455-8498 (outside USA)W: ptglab.com

This product is exclusively available under Proteintech Group brand and is not available to purchase from any other manufacturer.

## Selected Validation Data



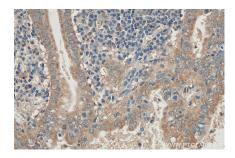
Immunohistochemical analysis of paraffinembedded human liver tissue slide using 23183-1-AP (GATC antibody) at dilution of 1:200 (under 10x lens). Heat mediated antigen retrieval with Tris-EDTA buffer (pH 9.0).




Immunohistochemical analysis of paraffinembedded human liver tissue slide using 23183-1-AP (GATC antibody) at dilution of 1:200 (under 40x lens). Heat mediated antigen retrieval with Tris-EDTA buffer (pH 9.0).



Immunohistochemical analysis of paraffinembedded human appendicitis tissue slide using 23183-1-AP (GATC antibody) at dilution of 1:400 (under 10x lens).



Immunohistochemical analysis of paraffinembedded human appendicitis tissue slide using 23183-1-AP (GATC antibody) at dilution of 1:400 (under 40x lens).



IP result of anti-GATC (IP:23183-1-AP, 3ug; Detection:23183-1-AP 1:500) with mouse liver tissue lysate 12500ug.