For Research Use Only

NPS Polyclonal antibody Catalog Number:23609-1-AP

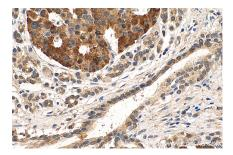


Basic Information	Catalog Number: 23609-1-AP	GenBank Accession Number: BC 156665	Purification Method: Antigen Affinity purified	
	Size: 150ul , Concentration: 900 ug/ml by Nanodrop and 480 ug/ml by Bradford method using BSA as the standard;	GenelD (NCBI): 594857	Recommended Dilutions: IHC 1:50-1:500	
		UNIPROT ID: POCOP6		
	Source: Rabbit	Full Name: neuropeptide S		
	Isotype: IgG Immunogen Catalog Number:	Calculated MW: 89 aa, 10 kDa		
	AG20322			
Applications			Positive Controls: HC : human pancreas cancer tissue, human brain	
	Species Specificity: human		tissue, human pancreas tissue	
	Note-IHC: suggested antigen retrieval with TE buffer pH 9.0; (*) Alternatively, antigen retrieval may be performed with citrate buffer pH 6.0			
Storage	Storage Buffer:	Store at -20°C. Stable for one year after shipment.		
*** 20ul sizes contain 0.1% BSA	Aliquoting is unnecessary for -20° C s			

For technical support and original validation data for this product please contact:T: 1 (888) 4PTGLAB (1-888-478-4522) (toll free
in USA), or 1(312) 455-8498 (outside USA)E: proteintech@ptglab.comW: ptglab.comW: ptglab.com

This product is exclusively available under Proteintech Group brand and is not available to purchase from any other manufacturer.

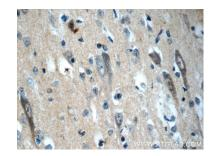
Selected Validation Data



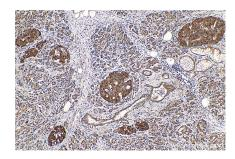
Immunohistochemical analysis of paraffinembedded human pancreas cancer tissue slide using 23609-1-AP (NPS antibody) at dilution of 1:100 (under 40x lens). Heat mediated antigen retrieval with Tris-EDTA buffer (pH 9.0).



Immunohistochemical analysis of paraffinembedded human brain slide using 23609-1-AP (NPS Antibody) at dilution of 1:50 (under 10x lens).



Immunohistochemical analysis of paraffinembedded human brain slide using 23609-1-AP (NPS Antibody) at dilution of 1:50 (under 40x lens).



Immunohistochemical analysis of paraffinembedded human pancreas cancer tissue slide using 23609-1-AP (NPS antibody) at dilution of 1:100 (under 10x lens). Heat mediated antigen retrieval with Tris-EDTA buffer (pH 9.0).