## For Research Use Only

## LUC7L2 Polyclonal antibody

Catalog Number:24202-1-AP Featured Product



**Basic Information** 

Catalog Number: GenBank Accession Number:

24202-1-AP BC017163 GeneID (NCBI): Size:

150ul, Concentration: 600 ug/ml by 51631 Nanodrop and 347 ug/ml by Bradford UNIPROT ID: method using BSA as the standard; Q9Y383

Source: Full Name: Rabbit

Isotype: Calculated MW: 392 aa, 47 kDa Immunogen Catalog Number: Observed MW:

AG21135 46 kDa

**Purification Method:** Antigen Affinity purified Recommended Dilutions:

WB 1:500-1:3000 IF/ICC 1:300-1:1200

**Applications** 

**Tested Applications:** WB, IF/ICC, ELISA

Species Specificity: human

WB: K-562 cells, HeLa cells IF/ICC: A431 cells,

Positive Controls:

**Background Information** 

RNA-binding protein LUC7L2 as a negative regulator of DNA virus-triggered innate immune response. Mechanistically, LUC7L2 directly bound to intron 3 of MITA precursor messenger RNA, inhibited its splicing, and promoted its nonsense-mediated decay, leading to its downregulation at the protein level (PMID:34155193). Moreover, LUC7L2 as a component of the U1 snRNP capable of reprogramming cellular metabolism through changes in alternative pre-mRNA splicing (PMID:33961773).

LUC7-like 2 (S. cerevisiae)

Storage


Storage:

Store at -20°C. Stable for one year after shipment.

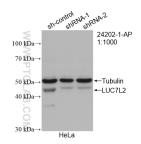
PBS with 0.02% sodium azide and 50% glycerol pH 7.3.

Aliquoting is unnecessary for -20°C storage \*\*\* 20ul sizes contain 0.1% BSA

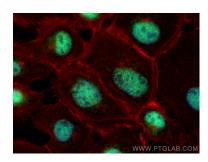
## **Selected Validation Data**



K-562 cells were subjected to SDS PAGE followed by western blot with 24202-1-AP (LUC7L2 Antibody) at dilution of 1:1500 incubated at room temperature for 1.5 hours.



WB result of LUC7L2 antibody (24202-1-AP; 1:1000; incubated at room temperature for 1.5 hours) with sh-Control and sh-LUC7L2 transfected HeLa cells.



Immunofluorescent analysis of (4% PFA) fixed A431 cells using LUC 7L2 antibody (24202-1-AP) at dilution of 1:600 and CoraLite®488-Conjugated Goat Anti-Rabbit IgG(H+L), CL594-Phalloidin (red).