For Research Use Only

SLCO4C1 Polyclonal antibody

Catalog Number: 24584-1-AP

Featured Product

6 Publications



Basic Information

Catalog Number: GenBank Accession Number:

24584-1-AP BC152989 GeneID (NCBI): Size: 150ul, Concentration: 400 ug/ml by 353189

Nanodrop and 207 ug/ml by Bradford $\,$ UNIPROT ID: method using BSA as the standard;

Source:

Rabbit solute carrier organic anion Isotype: transporter family, member 4C1

Calculated MW: Immunogen Catalog Number: 724 aa. 79 kDa AG20177 Observed MW:

60-85 kDa

Q6ZQN7

Full Name:

Applications

Tested Applications: WB, IHC, ELISA

Cited Applications:

WB, IHC

Species Specificity: human, mouse **Cited Species:** human, rat, mouse

Note-IHC: suggested antigen retrieval with TE buffer pH 9.0; (*) Alternatively, antigen retrieval may be performed with citrate

buffer pH 6.0

Purification Method:

Antigen affinity purification

Recommended Dilutions:

WB 1:1000-1:4000 IHC 1:200-1:800

Positive Controls:

WB: human plasma, mouse kidney tissue

IHC: human kidney tissue,

Background Information

 ${\tt SLCO4C1} is the only OATP (organic anion transporting polypeptide) expressed at the human kidney's basolateral and t$ side of proximal tubular cells and mediates the excretion of uremic toxins (PMID: 21656517).

Notable Publications

Author	Pubmed ID	Journal	Application
Yuki Kanado	31540689	Biochem Biophys Res Commun	WB
Yue-Hua Jiang	33039628	J Ethnopharmacol	WB
Parker Giroux	35720166	World J Gastrointest Pathophysiol	WB

Storage

Storage:

Store at -20°C. Stable for one year after shipment.

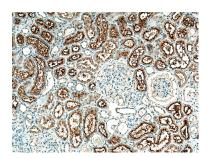
Storage Buffer:

PBS with 0.02% sodium azide and 50% glycerol pH 7.3.


Aliquoting is unnecessary for -20°C storage

*** 20ul sizes contain 0.1% BSA

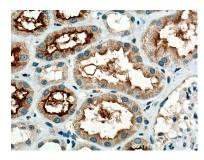
Selected Validation Data



Immunohistochemical analysis of paraffinembedded human kidney tissue slide using 24584-1-AP (SLCO4C1 antibody) at dilution of 1:400 (under 10x lens). Heat mediated antigen retrieval with Tris-EDTA buffer (pH 9.0).



Various lysates were subjected to SDS PAGE followed by western blot with 24584-1-AP (SLCO4C1 antibody) at dilution of 1:500 incubated at room temperature for 1.5 hours.



Immunohistochemical analysis of paraffinembedded human kidney tissue slide using 24584-1-AP (SLCO4C1 antibody) at dilution of 1:400 (under 40x lens). Heat mediated antigen retrieval with Tris-EDTA buffer (pH 9.0).