## For Research Use Only

## CORO7 Polyclonal antibody, PBS Only

Catalog Number:31425-1-PBS



**Basic Information** 

Catalog Number:

GenBank Accession Number:

**Purification Method:** Antigen affinity Purification

31425-1-PBS

Size:

NM\_024535 GeneID (NCBI):

100ug, Concentration: 1 mg/ml by

Nanodrop;

79585 **UNIPROT ID:** 

Rabbit

P57737

Isotype: IgG

Full Name: coronin 7

Immunogen Catalog Number:

Calculated MW: 101 kDa

AG35016

Observed MW:

100 kDa

**Applications** 

**Tested Applications:** 

WB, IHC, IP, Indirect ELISA

Species Specificity:

human

**Background Information** 

CORO7 also known as CRN7 belongs to the WD repeat coronin family, and functions as an F-actin regulator directing anterograde Golgi to endosome transport(PMID: 15327992).

Storage

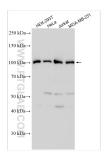
Storage:

Store at -80°C.


Storage Buffer:

PBS Only

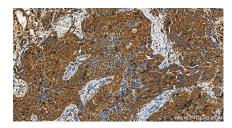
## **Selected Validation Data**



Various lysates were subjected to SDS PAGE followed by western blot with 31425-1-AP (CORO7 antibody) at dilution of 1:2000 incubated at room temperature for 1.5 hours. This data was developed using the same antibody clone with 31425-1-PBS in a different storage buffer formulation.



IP result of anti-CORO7 (IP:31425-1-AP, 4ug; Detection:31425-1-AP 1:2000) with HeLa cells lysate 980 ug. This data was developed using the same antibody clone with 31425-1-PBS in a different storage buffer formulation.



Immunohistochemical analysis of paraffinembedded human ovary cancer tissue slide using 31425-1-AP (CORO7 antibody) at dilution of 1:200 (under 20x lens). Heat mediated antigen retrieval with Tris-EDTA buffer (pH 9.0). This data was developed using the same antibody clone with 31425-1-PBS in a different storage buffer formulation.