For Research Use Only

ZAP70 Monoclonal antibody

Catalog Number:60200-1-lg

Featured Product

2 Publications



Purification Method:

IF-P 1:200-1:800

Basic Information

Catalog Number: GenBank Accession Number:

60200-1-lg BC039039 Protein A purification
Size: GeneID (NCBI): CloneNo.:

150ul , Concentration: 3100 ug/ml by 7535 1A11G9

Nanodrop and 1367 ug/ml by Bradford ENSEMBL Gene ID: Recommended Dilutions: method using BSA as the standard; ENSG00000115085 WB 1:1000-1:5000

Source: LINIPPOT ID: IHC 1:250-1:1000

Source: UNIPROT ID:
Mouse P43403
Isotype: Full Name:

IgG2a zeta-chain (TCR) associated protein

Immunogen Catalog Number: kinase 70kDa
AG7943 Calculated MW:
70 kDa

Observed MW: 70 kDa

Applications

Tested Applications: WB, IHC, IF-P, ELISA

Cited Applications:

WB

Species Specificity: human, mouse, pig Cited Species: human, mouse

Note-IHC: suggested antigen retrieval with TE buffer pH 9.0; (*) Alternatively, antigen retrieval may be performed with citrate buffer pH 6.0

Positive Controls:

WB: Jurkat cells, pig spleen tissue, pig thymus tissue

IHC: human lymphoma tissue, human tonsillitis tissue

IF-P: human tonsillitis tissue,

Background Information

Zeta-associated protein (ZAP)-70, a member of the Syk family of tyrosine kinases, plays an important role in T-cell receptor signaling, natural killer (NK) cell activation and early B-cell development. ZAP-70 is expressed in a subset of cases of chronic lymphocytic leukemia/small lymphocytic lymphoma (CLL/SLL) with unmutated immunoglobulin heavy-chain variable region (IgVH) genes and is associated with poor clinical outcome.

Notable Publications

Author	Pubmed ID	Journal	Application
Junfan Wang	39186873	Cell Immunol	WB
Yuman Wang	37925509	Nat Commun	WB

Storage

Storage:

Store at -20°C. Stable for one year after shipment.

Storage Buffer:

PBS with 0.02% sodium azide and 50% glycerol pH 7.3.

Aliquoting is unnecessary for -20°C storage

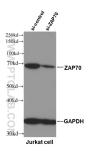
*** 20ul sizes contain 0.1% BSA

For technical support and original validation data for this product please contact:

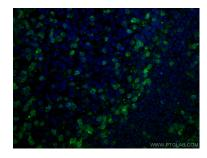
T: 1 (888) 4PTGLAB (1-888-478-4522) (toll free in USA), or 1(312) 455-8498 (outside USA)

E: proteintech@ptglab.com W: ptglab.com This product is exclusively available under Proteintech Group brand and is not available to purchase from any other manufacturer.


Selected Validation Data




WB result of ZAP70 antibody (60200-1-Ig, 1:10000) with si-control and si-ZAP70 transfected Jurkat cells..



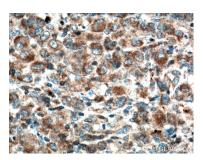
Immunofluorescent analysis of (4% PFA) fixed human tonsillitis tissue using 60200-1-lg (ZAP70 antibody), at dilution of 1:400 and CoraLite® 488-Conjugated AffiniPure Goat Anti-Mouse IgG(H+L).



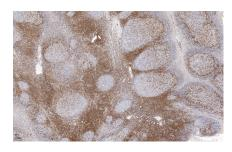
Jurkat cells were subjected to SDS PAGE followed by western blot with 60200-1-1g (ZAP70 antibody) at dilution of 1:3000 incubated at room temperature for 1.5 hours.



Immunohistochemical analysis of paraffinembedded human lymphoma tissue slide using 60200-1-1g (ZAP70 antibody) at dilution of 1:500 (under 10x lens. Heat mediated antigen retrieval with Tris-EDTA buffer (pH 9.0).



Immunohistochemical analysis of paraffinembedded human lymphoma tissue slide using 60200-1-Ig (ZAP70 antibody) at dilution of 1:500 (under 40x lens. Heat mediated antigen retrieval with Tris-EDTA buffer (pH 9.0).



Immunohistochemical analysis of paraffinembedded human tonsillitis tissue slide using 60200-1-lg (ZAP70 antibody) at dilution of 1:10000 (under 10x lens). Heat mediated antigen retrieval with Tris-EDTA buffer (pH 9.0).