For Research Use Only

## RPS16 Monoclonal antibody, PBS Only (Capture)




Catalog Number:60590-1-PBS

Basic Information	Catalog Number: 60590-1-PBS	GenBank Accession Number: BC004324	Purification Method: Protein G Magarose purification
	Size: 100ug , Concentration: 1 mg/ml by Nanodrop;	GeneID (NCBI): 6217 UNIPROT ID:	CloneNo.: 1B11H3
	Source: Mouse Isotype: IgG1 Immunogen Catalog Number: AG8385	P62249 Full Name: ribosomal protein S16 Calculated MW: 16 kDa	
Species Specificity: human			
Product Information	60590-1-PBS targets RPS16 as part o	f a matched antibody pair:	
	MP50839-1: 60590-1-PBS capture and 60590-2-PBS detection (validated in Cytometric bead array)		
	MP50839-2: 60590-1-PBS capture and 60590-3-PBS detection (validated in Cytometric bead array)		
	Unconjugated mouse monoclonal antibody pair in PBS only (BSA and azide free) storage buffer at a concentration of 1 mg/mL, ready for conjugation.		
	This conjugation ready format makes antibodies ideal for use in many applications including: ELISAs, multiplex assays requiring matched pairs, mass cytometry, and multiplex imaging applications.Antibody use should be optimized by the end user for each application and assay.		
Storage	Storage: Store at -80°C. Storage Buffer: PBS Only		

For technical support and original validation data for this product please contact:T: 1 (888) 4PTGLAB (1-888-478-4522) (toll free<br/>in USA), or 1(312) 455-8498 (outside USA)E: proteintech@ptglab.comW: ptglab.comW: ptglab.com


This product is exclusively available under Proteintech Group brand and is not available to purchase from any other manufacturer.

## Selected Validation Data




a a constraint of the first of

Cytometric bead array standard curve of MP50839-1, RP516 Monoclonal Matched Antibody Pair, PBS Only. Capture antibody: 60590-1-PBS. Detection antibody: 60590-2-PBS. Standard:Ag8385. Range: 0.391-100 ng/mL



Cytometric bead array standard curve of MP50839-2, RP516 Monoclonal Matched Antibody Pair, PBS Only. Capture antibody: 60590-1-PBS. Detection antibody: 60590-3-PBS. Standard:Ag8385. Range: 0.391-100 ng/mL



Cytometric bead array standard curve of MP50839-3, RPS16 Monoclonal Matched Antibody Pair, PBS Only. Capture antibody: 60590-1-PBS. Detection antibody: 60590-4-PBS. Standard:null. Range: null.