## For Research Use Only

## TWIST2 Monoclonal antibody, PBS Only



Catalog Number: 66544-1-PBS

**Basic Information** 

Catalog Number:

GenBank Accession Number:

66544-1-PBS

GeneID (NCBI):

**Purification Method:** Protein G purification

100ug, Concentration: 1 mg/ml by

117581

BC033168

CloneNo.: 1B12D11

Nanodrop:

**UNIPROT ID:** Q8WVJ9 Full Name:

Mouse Isotype:

twist homolog 2 (Drosophila)

lgG1

Calculated MW: 160 aa, 18 kDa

Immunogen Catalog Number: AG2348

Observed MW:

22 kDa

**Applications** 

**Tested Applications:** 

WB, IF, IHC, Indirect ELISA

Species Specificity:

Human, rat, mouse, pig

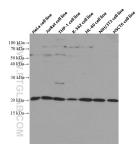
## **Background Information**

TWIST2, also named as BHLHA39 and DERMO1, is a basic helix-loop-helix protein which acts as a transcriptional regulator, plays a central role in differentiation of mesodermal during embryogenesis. TWIST2 inhibits the premature or ectopic differentiation of preosteoblast cells during osteogenesis, possibly by changing the internal signal transduction response of osteoblasts to external growth factors. It is also implicated in tumorigenesis, invasion and metastasis. TWIST2 forms both homodimers(45KD) and heterodimers with E2A E proteins, and dimer partner selection is a critical mediator of TWIST function. (PMID:14724576, 16502419).

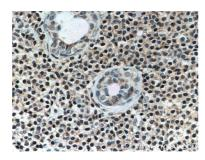
Storage

Store at -80°C. Storage Buffer: PBS Only

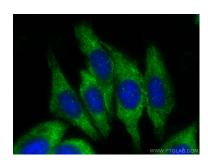
## **Selected Validation Data**



Various cells were subjected to SDS PAGE followed by western blot with 66544-1-1g (TWIST2 antibody) at dilution of 1:10000 incubated at room temperature for 1.5 hours. This data was developed using the same antibody clone with 66544-1-PBS in a different storage buffer formulation.



Immunohistochemical analysis of paraffinembedded human breast cancer tissue slide using 66544-1-Ig (TWIST2 antibody) at dilution of 1:500 (under 40x lens). This data was developed using the same antibody clone with 66544-1-PBS in a different storage buffer formulation.



Immunofluorescent analysis of (-20°C Ethanol) fixed HepG2 cells using TWIST2 antibody (66544-1-1g, Clone: 1812D11) at dilution of 1:800 and CoraLite® 488-Conjugated AffiniPure Goat Anti-Mouse IgG(H+L). This data was developed using the same antibody clone with 66544-1-PBS in a different storage buffer formulation.