For Research Use Only

## MRPL23 Monoclonal antibody, PBS Only



Catalog Number: 66595-1-PBS

**Basic Information** 

Catalog Number:

66595-1-PBS

Size:

Mouse

100ug, Concentration: 1 mg/ml by

Nanodrop;

Isotype: IgG2a

Immunogen Catalog Number:

AG2220

GenBank Accession Number:

BC027710 GeneID (NCBI):

**UNIPROT ID:** Q16540 Full Name:

mitochondrial ribosomal protein L23

Calculated MW: 153 aa, 18 kDa Observed MW: 18 kDa

**Applications** 

**Tested Applications:** WB, IF, IHC, Indirect ELISA Species Specificity:

Human

Storage

Storage: Store at -80°C. Storage Buffer: PBS Only

**Purification Method:** Protein A purification

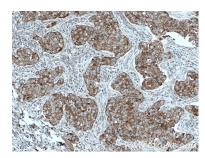
CloneNo.: 1G11C4

For technical support and original validation data for this product please contact: E: proteintech@ptglab.com W: ptglab.com

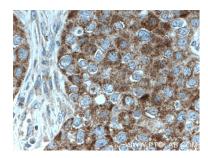
## Selected Validation Data



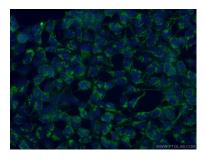
HEK-293 cells were subjected to SDS PAGE followed by western blot with 66595-1-lg (MRPL23 antibody) at dilution of 1:10000 incubated at room temperature for 1.5 hours. This data was developed using the same antibody clone with 66595-1-PBS in a different storage buffer formulation.



Immunohistochemical analysis of paraffinembedded human breast cancer tissue slide using 66595-1-lg (MRPL23 antibody) at dilution of 1:500 (under 10x lens. Heat mediated antigen retrieval with Tris-EDTA buffer (pH 9.0). This data was developed using the same antibody clone with 66595-1-PBS in a different storage buffer formulation.



Immunohistochemical analysis of paraffinembedded human breast cancer tissue slide using 66595-1-lg (MRPL23 antibody) at dilution of 1:500 (under 40x lens. Heat mediated antigen retrieval with Tris-EDTA buffer (pH 9.0). This data was developed using the same antibody clone with 66595-1-PBS in a different storage buffer formulation.



Immunofluorescent analysis of (4% PFA) fixed HEK-293 cells using 66595-1-lg (MRPL23 antibody) at dilution of 1:100 and Alexa Fluor 488-conjugated AffiniPure Goat Anti-Mouse IgG(H+L). This data was developed using the same antibody clone with 66595-1-PBS in a different storage buffer formulation