For Research Use Only

CCR6 Monoclonal antibody

Catalog Number:66801-1-lg 2 Publications

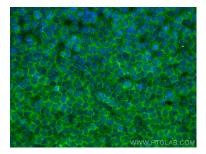
Antibodies | ELISA kits | Proteins www.ptglab.com

Basic Information	Catalog Number: 66801-1-lg	GenBank Accession Number: BC037960	Purification Method: Protein A purification
	Size:	GeneID (NCBI):	CloneNo.:
	150ul , Concentration: 1600 ug/ml by	1235	1C11A9
	Nanodrop and 1000 ug/ml by Bradford	UNIPROT ID:	Recommended Dilutions:
	method using BSA as the standard;	P51684	IHC 1:250-1:1000
	Source:	Full Name:	IF-P 1:400-1:1600
	Mouse	chemokine (C-C motif) receptor 6 Calculated MW: 42 kDa	IF/ICC 1:400-1:1600
	Isotype: IgG2a		
	Immunogen Catalog Number: AG24195		
Applications	Tested Applications:	Positive Controls:	
	IHC, IF/ICC, IF-P, ELISA	IHC : human tonsillitis tissue,	
	Cited Applications: IF, IHC	IF-P : human tonsillitis tissue, IF/ICC : Jurkat cells, human tonsillitis tissue	
	Species Specificity: Human		
	Cited Species: human		
	TE buffer pH 9.0; (*) Alternativ retrieval may be performed wi buffer pH 6.0		
Background Information	superfamily. It is expressed in most B CCR6 is a receptor for the C-C type cho responsible for the chemoattraction o role in skin and mucosal surfaces und including cancer and rheumatoid arth	cells, memory T cells, and some su emokine CCL20 (PMID: 9169459). T f immature dendritic cells, effector er homeostatic and inflammatory or ritis (PMID: 12948524). CCR6 polyn	he ligand-receptor pair CCL20-CCR6 is /memory T-cells, and B-cells and plays a conditions, as well as in pathology, norphism has been associated with
	superfamily. It is expressed in most B CCR6 is a receptor for the C-C type cho responsible for the chemoattraction or role in skin and mucosal surfaces und including cancer and rheumatoid arth rheumatoid arthritis susceptibility an 20453841).	cells, memory T cells, and some su emokine CCL20 (PMID: 9169459). T f immature dendritic cells, effector er homeostatic and inflammatory or ritis (PMID: 12948524). CCR6 polyn	bsets of dendritic cells (PMID: 17057190 he ligand-receptor pair CCL20-CCR6 is /memory T-cells, and B-cells and plays a onditions, as well as in pathology,
	superfamily. It is expressed in most B CCR6 is a receptor for the C-C type choresponsible for the chemoattraction or role in skin and mucosal surfaces und including cancer and rheumatoid arth rheumatoid arthritis susceptibility an 20453841).	cells, memory T cells, and some su emokine CCL20 (PMID: 9169459). T f immature dendritic cells, effector er homeostatic and inflammatory or ritis (PMID: 12948524). CCR6 polyn d CCR6 is involved in IL-17-driven	bsets of dendritic cells (PMID: 17057190 he ligand-receptor pair CCL20-CCR6 is /memory T-cells, and B-cells and plays a conditions, as well as in pathology, norphism has been associated with autoimmunity in human diseases (PMID
	superfamily. It is expressed in most B CCR6 is a receptor for the C-C type choresponsible for the chemoattraction or role in skin and mucosal surfaces und including cancer and rheumatoid arth rheumatoid arthritis susceptibility an 20453841).	cells, memory T cells, and some su emokine CCL20 (PMID: 9169459). T f immature dendritic cells, effector er homeostatic and inflammatory or ritis (PMID: 12948524). CCR6 polyn d CCR6 is involved in IL-17-driven med ID Journal	bsets of dendritic cells (PMID: 17057190 he ligand-receptor pair CCL20-CCR6 is /memory T-cells, and B-cells and plays a onditions, as well as in pathology, norphism has been associated with autoimmunity in human diseases (PMID Application
Background Information	superfamily. It is expressed in most B CCR6 is a receptor for the C-C type choresponsible for the chemoattraction or role in skin and mucosal surfaces und including cancer and rheumatoid arth rheumatoid arthritis susceptibility an 20453841).	cells, memory T cells, and some su emokine CCL20 (PMID: 9169459). T f immature dendritic cells, effector er homeostatic and inflammatory o ritis (PMID: 12948524). CCR6 polyn d CCR6 is involved in IL-17-driven med ID Journal 02257 Cell Death Dis 79688 Neoplasia	bsets of dendritic cells (PMID: 17057190 he ligand-receptor pair CCL20-CCR6 is /memory T-cells, and B-cells and plays a conditions, as well as in pathology, horphism has been associated with autoimmunity in human diseases (PMID Application IF

For technical support and original validation data for this product please contact:T: 1 (888) 4PTGLAB (1-888-478-4522) (toll free
in USA), or 1(312) 455-8498 (outside USA)E: proteintech@ptglab.comW: ptglab.com

This product is exclusively available under Proteintech Group brand and is not available to purchase from any other manufacturer.


Selected Validation Data




Immunofluorescent analysis of (4% PFA) fixed Jurkat cells using CCR6 antibody (66801-1-Ig, Clone: 1C11A9) at dilution of 1:800 and CoraLite®488-Conjugated Goat Anti-Mouse IgG(H+L).



Immunohistochemical analysis of paraffinembedded human tonsillitis tissue slide using 66801-1-1g (CCR6 antibody) at dilution of 1:500 (under 10x lens. Heat mediated antigen retrieval with Tris-EDTA buffer (pH 9.0).



Immunohistochemical analysis of paraffinembedded human tonsillitis tissue slide using 66801-1-1g (CCR6 antibody) at dilution of 1:500 (under 40x lens. Heat mediated antigen retrieval with Tris-EDTA buffer (pH 9.0).



Immunofluorescent analysis of (4% PFA) fixed human tonsillitis tissue using CCR6 antibody (66801-1-Ig, Clone: 1C11A9) at dilution of 1:800 and Coralite®488-Conjugated Goat Anti-Mouse IgG(H+L).