For Research Use Only NOTUM Monoclonal antibody, PBS Only (Capture)

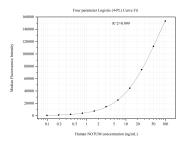
Catalog Number:66956-2-PBS

Basic Information	Catalog Number: 66956-2-PBS	GenBank Accession Number: BC060882	Purification Method: Protein G Magarose purification
	Size: 100ug , Concentration: 1 mg/ml by	GenelD (NCBI): 147111	CloneNo.: 2C9A8
	Nanodrop; Source: Mouse	UNIPROT ID: Q6P988	
		Full Name:	
	lsotype: lgG1	notum pectinacetylesterase homolog (Drosophila)	g
	Immunogen Catalog Number: AG6338	Calculated MW: 56 kDa	
Applications	Tested Applications: Cytometric bead array, Indirect ELIS	A	
	Species Specificity: human		
Product Information	66956-2-PBS targets NOTUM as part	of a matched antibody pair:	
	MP50968-1: 66956-2-PBS capture and 66956-3-PBS detection (validated in Cytometric bead array)		
	MP50968-2: 66956-2-PBS capture and 66956-4-PBS detection (validated in Cytometric bead array)		
	MP50968-3: 66956-2-PBS capture and 66956-1-PBS detection (validated in Cytometric bead array)		
	Unconjugated mouse monoclonal antibody pair in PBS only (BSA and azide free) storage buffer at a concentration of 1 mg/mL, ready for conjugation.		
	,	es antibodies ideal for use in many app ss cytometry, and multiplex imaging ap pplication and assay.	0
Storage	Storage: Store at -80°C. Storage Buffer: PBS Only		


For technical support and original validation data for this product please contact:T: 1 (888) 4PTGLAB (1-888-478-4522) (toll free
in USA), or 1(312) 455-8498 (outside USA)E: proteintech@ptglab.comW: ptglab.comW: ptglab.com

This product is exclusively available under Proteintech Group brand and is not available to purchase from any other manufacturer.


Selected Validation Data



Cytometric bead array standard curve of MP50968-1, NOTUM Monoclonal Matched Antibody Pair, PBS Only. Capture antibody: 66956-2-PBS. Detection antibody: 66956-3-PBS. Standard:Ag6338. Range: 0.098-100 ng/mL



Cytometric bead array standard curve of MP50968-2, NOTUM Monoclonal Matched Antibody Pair, PBS Only. Capture antibody: 66956-2-PBS. Detection antibody: 66956-4-PBS. Standard:Ag6338. Range: 0.098-100 ng/mL



Cytometric bead array standard curve of MP50968-3, NOTUM Monoclonal Matched Antibody Pair, PBS Only. Capture antibody: 66956-2-PBS. Detection antibody: 66956-1-PBS. Standard:Ag6338. Range: 0.098-100 ng/mL