For Research Use Only

Nephrin Monoclonal antibody

Catalog Number:66970-1-lg 9 Publications

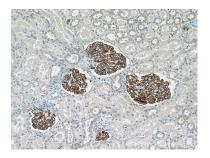


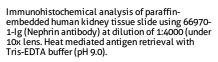
| Basic Information | Catalog Number: 66970-1-lg | GenBank Accession Number: BC 156935 | Purification Method: Protein G purification | |
|------------------------|---|--|---|--|
| | Size: | GeneID (NCBI): | CloneNo.: | |
| | 150ul , Concentration: 2097 µg/ml by | | 1D11H8 | |
| | Nanodrop and 1000 µg/ml by Bradford method using BSA as the standard; | ^d UNIPROT ID: 060500 | Recommended Dilutions: IHC 1:2000-1:8000 | |
| | Source: | Full Name: | | |
| | Mouse Isotype: IgG1 | nephrosis 1, congenital, Finnish type | | |
| | | (nephrin) | | |
| | | Calculated MW: | | |
| | Immunogen Catalog Number: AG19273 | 1241 aa, 135 kDa | | |
| Applications | Tested Applications: | Positive Controls: | | |
| | IHC, ELISA IHC | | : human kidney tissue, | |
| | Cited Applications: WB, IHC, IF | | | |
| | Species Specificity: human | | | |
| | Cited Species: human, rat | | | |
| | haman, rac | | | |
| | Note-IHC: suggested antigen ro TE buffer pH 9.0; (*) Alternativ retrieval may be performed wa buffer pH 6.0 | vely, antigen | | |
| Background Information | Note-IHC: suggested antigen ra TE buffer pH 9.0; (*) Alternation retrieval may be performed we buffer pH 6.0 Podocytes are a major component of the as NPHS1, is the first to be identified a | rely, antigen ith citrate the glomerular blood filtration b as a central component of the sli o congenital nephrosis, such as s | | |
| | Note-IHC: suggested antigen ro TE buffer pH 9.0; (*) Alternativ retrieval may be performed we buffer pH 6.0 Podocytes are a major component of t as NPHS1, is the first to be identified a junction. Mutations in Nephrin lead to nephrotic syndrome of the Finnish typ | rely, antigen ith citrate the glomerular blood filtration b as a central component of the sli o congenital nephrosis, such as s | it diaphragm (SD), which is podocyte cell-cel | |
| | Note-IHC: suggested antigen ro TE buffer pH 9.0; (*) Alternation retrieval may be performed with buffer pH 6.0Podocytes are a major component of the as NPHS1, is the first to be identified a junction. Mutations in Nephrin lead to nephrotic syndrome of the Finnish typeAuthorPub | rely, antigen ith citrate the glomerular blood filtration b as a central component of the sli o congenital nephrosis, such as s pe (CNF). | it diaphragm (SD), which is podocyte cell-cel teroid-resistant proteinuria and congenital Application | |
| Background Information | Note-IHC: suggested antigen ro TE buffer pH 9.0; (*) Alternative retrieval may be performed with buffer pH 6.0Podocytes are a major component of the as NPHS1, is the first to be identified at junction. Mutations in Nephrin lead to nephrotic syndrome of the Finnish typeAuthorPub Yanhong WangYanhong Wang336 | the glomerular blood filtration b the glomerular blood filtration b as a central component of the sli to congenital nephrosis, such as s be (CNF). med ID Journal | Application rinol WB | |
| | Note-IHC: suggested antigen raTE buffer pH 9.0; (*) Alternationretrieval may be performed withbuffer pH 6.0Podocytes are a major component of taSNPHS1, is the first to be identified ajunction. Mutations in Nephrin lead tonephrotic syndrome of the Finnish typeAuthorVanhong Wang336Daihe Yang397 | rely, antigen ith citrate the glomerular blood filtration b as a central component of the sli o congenital nephrosis, such as s be (CNF). med ID Journal 75865 Mol Cell Endoc | it diaphragm (SD), which is podocyte cell-cel teroid-resistant proteinuria and congenital Application trinol WB | |
| | Note-IHC: suggested antigen raTE buffer pH 9.0; (*) Alternationretrieval may be performed withbuffer pH 6.0Podocytes are a major component of taSNPHS1, is the first to be identified ajunction. Mutations in Nephrin lead tonephrotic syndrome of the Finnish typeAuthorVanhong Wang336Daihe Yang397 | rely, antigen ith citrate the glomerular blood filtration bas as a central component of the sli o congenital nephrosis, such as s be (CNF). med ID Journal 75865 Mol Cell Endoc 02946 Cell Biochem F 25041 Redox Biol er shipment. | it diaphragm (SD), which is podocyte cell-cell teroid-resistant proteinuria and congenital Application trinol WB | |

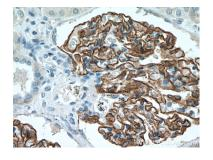
For technical support and original validation data for this product please contact:T: 1 (888) 4PTGLAB (1-888-478-4522) (toll freeE: proteintech@ptglab.comin USA), or 1(312) 455-8498 (outside USA)W: ptglab.com

This product is exclusively available under Proteintech Group brand and is not available to purchase from any other manufacturer.

Selected Validation Data







Immunohistochemical analysis of paraffinembedded human kidney tissue slide using 66970-1-Ig (Nephrin antibody) at dilution of 1:4000 (under 40x lens. Heat mediated antigen retrieval with Tris-EDTA buffer (pH 9.0).