For Research Use Only

DRG2 Monoclonal antibody, PBS Only proteintech®

Catalog Number: 67164-1-PBS

Featured Product

100ug, Concentration: 1mg/ml by



www.ptglab.com

Basic Information

Catalog Number: 67164-1-PBS

Size:

Nanodrop;

Mouse

GenBank Accession Number:

BC000493

GeneID (NCBI):

UNIPROT ID:

P55039

Full Name:

Isotype: developmentally regulated GTP lgG2a

binding protein 2

Immunogen Catalog Number: Calculated MW:

AG6878 41 kDa

Observed MW:

41 kDa

Applications

Tested Applications:

WB, IF, Indirect ELISA

Species Specificity: Human, mouse, rat, pig

Storage

Storage:

Store at -80°C.

Storage Buffer:

PBS Only


3A3E1

Purification Method:

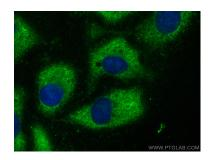
Protein A purification

CloneNo.:

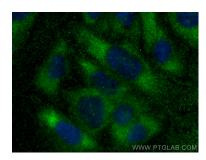
Selected Validation Data



Various lysates were subjected to SDS PAGE followed by western blot with 67164-1-lg (DRG2 antibody) at dilution of 1:3000 incubated at room temperature for 1.5 hours. This data was developed using the same antibody clone with 67164-1-PBS in a different storage buffer formulation.



Immunofluorescent analysis of (-20°C Ethanol) fixed U2OS cells using DRG2 antibody (67164-1-lg, Clone: 3A3E1) at dilution of 1:400 and CoraLite® 488-Conjugated AffiniPure Goat Anti-Mouse IgG(H+L) (SA00013-1). This data was developed using the same antibody clone with 67164-1-PBS in a different storage buffer formulation.



Immunofluorescent analysis of (-20°C Methanol) fixed Saos-2 cells using DRG2 antibody (67164-1-1g, Clone: 3A3E1) at dilution of 1:400 and CoraLite® 488-Conjugated AffiniPure Goat Anti-Mouse IgG(H+L). This data was developed using the same antibody clone with 67164-1-PBS in a different storage buffer formulation.