For Research Use Only

PTBP1 Monoclonal antibody

Catalog Number:67462-1-lg Featured Product 4 Publications




Basic Information	Catalog Number: 67462-1-lg	GenBank Accession Number BC013694	r: Purification Method: Protein A purification
	Size:	GenelD (NCBI):	CloneNo.:
	150ul , Concentration: 2000 ug/ml by		3D6D8
	Nanodrop;	UNIPROT ID:	Recommended Dilutions:
	Source:	P26599	WB 1:5000-1:50000
	Mouse	Full Name:	IHC 1:500-1:2000
	Isotype:polypyrimidine tract binding proteinIF/ICC 1:50-1:500IgG11		ng protein IF/ICC 1:50-1:500
	Immunogen Catalog Number: AG28404	Calculated MW: 60 kDa	
		Observed MW: 60 kDa	
Applications	Tested Applications:	Positive Controls:	
	WB, IHC, IF/ICC, ELISA	WB : A549 cells, HeLa cells, LNCaP cells, HEK-293 cells	
	Cited Applications: WB		52 cells, HSC-T6 cells, PC-12 cells, NIH/3T3 cell cells
	Species Specificity: Human, mouse, rat		: human colon cancer tissue, human pancreas cer tissue
	Cited Species: human, mouse, rat	IF/I	CC : A375 cells,
	Note-IHC: suggested antigen retrieval with TE buffer pH 9.0; (*) Alternatively, antigen retrieval may be performed with citrate buffer pH 6.0		
Background Information	 is a nuclear protein that binds pre- micrococcal nuclease. It involves in p promotes RNA looping when bound to binding of U2 snRNP to pre-mRNA. Be 	nRNAs in specific regions of re-mRNA splicing and the re two separate polypyrimidi sides, it can cooperate with	rogeneous nuclear ribonucleoprotein type I (hr the hnRNA-protein complexes sensitive to gulation of alternative splicing events. PTBP1 ne tracts in the same pre-mRNA, and promotes to XAVER1 to modulate switching between mutual presses the splicing of MAPT/Tau exon 10.
Background Information	 is a nuclear protein that binds pre- micrococcal nuclease. It involves in p promotes RNA looping when bound to binding of U2 snRNP to pre-mRNA. Be exclusive exons during maturation of 	nRNAs in specific regions of re-mRNA splicing and the re two separate polypyrimidi sides, it can cooperate with	the hnRNA-protein complexes sensitive to gulation of alternative splicing events. PTBP1 ne tracts in the same pre-mRNA, and promotes to RAVER1 to modulate switching between mutual
	I), is a nuclear protein that binds pre- micrococcal nuclease. It involves in p promotes RNA looping when bound to binding of U2 snRNP to pre-mRNA. Be exclusive exons during maturation of Author Pub	nRNAs in specific regions of re-mRNA splicing and the re two separate polypyrimidi sides, it can cooperate with the TPM1 pre-mRNA, and re	the hnRNA-protein complexes sensitive to gulation of alternative splicing events. PTBP1 ne tracts in the same pre-mRNA, and promotes to XAVER1 to modulate switching between mutual presses the splicing of MAPT/Tau exon 10.
	I), is a nuclear protein that binds pre- micrococcal nuclease. It involves in p promotes RNA looping when bound to binding of U2 snRNP to pre-mRNA. Be exclusive exons during maturation of Author Pub Qing Meng 397	nRNAs in specific regions of re-mRNA splicing and the re two separate polypyrimidi sides, it can cooperate with I the TPM1 pre-mRNA, and re med ID Journal	the hnRNA-protein complexes sensitive to gulation of alternative splicing events. PTBP1 ne tracts in the same pre-mRNA, and promotes to RAVER1 to modulate switching between mutual presses the splicing of MAPT/Tau exon 10. Application WB
	I), is a nuclear protein that binds pre- micrococcal nuclease. It involves in p promotes RNA looping when bound to binding of U2 snRNP to pre-mRNA. Be exclusive exons during maturation of Author Pub Qing Meng 397 Mi Zhang 390	nRNAs in specific regions of re-mRNA splicing and the re two separate polypyrimidi sides, it can cooperate with l the TPM1 pre-mRNA, and re med ID Journal 22234 Biol Direct 49786 J Oral Reha	the hnRNA-protein complexes sensitive to gulation of alternative splicing events. PTBP1 ne tracts in the same pre-mRNA, and promotes to RAVER1 to modulate switching between mutual presses the splicing of MAPT/Tau exon 10. Application WB
	I), is a nuclear protein that binds pre- micrococcal nuclease. It involves in p promotes RNA looping when bound to binding of U2 snRNP to pre-mRNA. Be exclusive exons during maturation of Author Pub Qing Meng 397 Mi Zhang 390	nRNAs in specific regions of re-mRNA splicing and the re two separate polypyrimidi sides, it can cooperate with l the TPM1 pre-mRNA, and re med ID Journal 22234 Biol Direct 49786 J Oral Reha	the hnRNA-protein complexes sensitive to gulation of alternative splicing events. PTBP1 ne tracts in the same pre-mRNA, and promotes to XAVER1 to modulate switching between mutual presses the splicing of MAPT/Tau exon 10. Application WB bil WB
Notable Publications	I), is a nuclear protein that binds pre- micrococcal nuclease. It involves in p promotes RNA looping when bound to binding of U2 snRNP to pre-mRNA. Be exclusive exons during maturation of Author Pub Qing Meng 397 Mi Zhang 390 Yanlin Su 385 Storage: Storage Storage Store at -20°C. Stable for one year aft Storage Buffer:	nRNAs in specific regions of re-mRNA splicing and the re two separate polypyrimidi sides, it can cooperate with l the TPM1 pre-mRNA, and re med ID Journal 22234 Biol Direct 49786 J Oral Reha 63050 Folia Histor	the hnRNA-protein complexes sensitive to gulation of alternative splicing events. PTBP1 ne tracts in the same pre-mRNA, and promotes to XAVER1 to modulate switching between mutual presses the splicing of MAPT/Tau exon 10. Application WB bil WB
	I), is a nuclear protein that binds pre- micrococcal nuclease. It involves in p promotes RNA looping when bound to binding of U2 snRNP to pre-mRNA. Be exclusive exons during maturation of Author Pub Qing Meng 397 Mi Zhang 390 Yanlin Su 385 Storage: Store at -20°C. Stable for one year after	nRNAs in specific regions of re-mRNA splicing and the re two separate polypyrimidi sides, it can cooperate with l the TPM1 pre-mRNA, and re med ID Journal 22234 Biol Direct 49786 J Oral Reha 63050 Folia Histor	the hnRNA-protein complexes sensitive to gulation of alternative splicing events. PTBP1 ne tracts in the same pre-mRNA, and promotes to XAVER1 to modulate switching between mutual presses the splicing of MAPT/Tau exon 10. Application WB bil WB

chnical support and original validation data for this product please contact: T: 1 (888) 4PTGLAB (1-888-478-4522) (toll free E: proteintech@ptglab.com in USA), or 1(312) 455-8498 (outside USA) W: ptglab.com

This product is exclusively available under Proteintech Group brand and is not available to purchase from any other manufacturer.

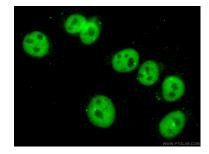
Selected Validation Data



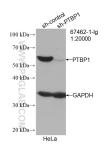
Various lysates were subjected to SDS PAGE followed by western blot with 67462-1-lg (PTBP1 antibody) at dilution of 1:10000 incubated at room temperature for 1.5 hours.



Immunohistochemical analysis of paraffinembedded human colon cancer tissue slide using 67462-1-1g (PTBP1 antibody) at dilution of 1:1000 (under 40x lens). Heat mediated antigen retrieval with Tris-EDTA buffer (pH 9.0).



Immunofluorescent analysis of (4% PFA) fixed A375 cells using 67462-1-1g (PTBP1 antibody), at dilution of 1:200 and CoraLite®488-Conjugated Goat Anti-Mouse IgG(H+L).



WB result of PTBP1 antibody (67462-1-lg; 1:20000; incubated at room temperature for 1.5 hours) with sh-Control and sh-PTBP1 transfected HeLa cells.