For Research Use Only

NAT10 Monoclonal antibody

Catalog Number:67465-1-lg Featured Product



Basic Information

Catalog Number: GenBank Accession Number:

67465-1-lg BC035558 GeneID (NCBI): Size: 150ul, Concentration: 800 ug/ml by 55226

Nanodrop and 500 ug/ml by Bradford UNIPROT ID: method using BSA as the standard; Q9H0A0 Source:

Full Name:

Mouse N-acetyltransferase 10 (GCN5-

Isotype: related)

IgG2a Calculated MW: Immunogen Catalog Number: 1025 aa, 116 kDa AG4355 Observed MW:

116 kDa

Applications

Tested Applications: WB, ELISA

Species Specificity: human, mouse, rat

Positive Controls:

WB: LNCaP cells, A549 cells, HeLa cells, HepG2 cells, Jurkat cells, K-562 cells, HSC-T6 cells, PC-12 cells,

Purification Method:

Protein A purification

Recommended Dilutions:

WB 1:5000-1:50000

CloneNo.:

3E3D8

NIH/3T3 cells, Neuro-2a cells

Background Information

NAT10 (N-acetyltransferase 10) is a nucleolar protein that is involved in regulation of telomerase activity, DNA damage response, and cytokinesis. It also plays a role in maintaining nuclear shape. Inhibition of NAT10 has been reported to rescue the misshapen nuclei in laminopathic cells via microtubule reorganization.

Storage

Store at -20°C. Stable for one year after shipment.

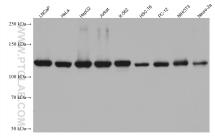
Storage Buffer:

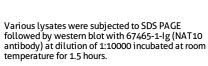
PBS with 0.02% sodium azide and 50% glycerol pH 7.3.

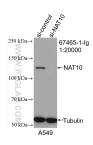
Aliquoting is unnecessary for -20°C storage

*** 20ul sizes contain 0.1% BSA

Selected Validation Data







WB result of NAT10 antibody (67465-1-lg; 1:20000; incubated at room temperature for 1.5 hours) with sh-Control and sh-NAT10 transfected A549 cells.