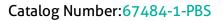
For Research Use Only

AHCYL2 Monoclonal antibody, PBS Only



Basic Information

Catalog Number: 67484-1-PBS Size: 100ug , Concentration: 1 mg/ml by Nanodrop; Source: Mouse Isotype: IgG2a Immunogen Catalog Number: AG19614 GenBank Accession Number: BC024325 GeneID (NCBI): 23382 UNIPROT ID: Q96HN2 Full Name: S-adenosylhomocysteine hydrolaselike 2 Calculated MW: 611 aa, 67 kDa Observed MW: 67 and 57 kDa



CloneNo.: 1D1F6

Applications

Tested Applications: WB, IHC, Indirect ELISA Species Specificity: Human

Storage


Storage: Store at -80°C. Storage Buffer: PBS Only

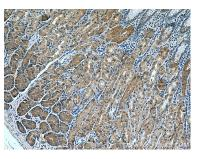
For technical support and original validation data for this product please contact:T: 1 (888) 4PTGLAB (1-888-478-4522) (toll freeE: proteintech@ptglab.comin USA), or 1(312) 455-8498 (outside USA)W: ptglab.com

This product is exclusively available under Proteintech Group brand and is not available to purchase from any other manufacturer.



Selected Validation Data





A549 cells were subjected to SDS PAGE followed by western blot with 67484-1-1g (AHCYL2 antibody) at dilution of 1:3000 incubated at room temperature for 1.5 hours. This data was developed using the same antibody clone with 67484-1-PBS in a different storage buffer formulation.

Immunohistochemical analysis of paraffinembedded human stomach tissue slide using 67484-1-1g (AHCYL2 antibody) at dilution of 1:600 (under 10x lens).. This data was developed using the same antibody clone with 67484-1-PBS in a different storage buffer formulation.