For Research Use Only

CREB3L1,OASIS Monoclonal antibody, PBS Only (Capture)

www.ptglab.com

Catalog Number: 67617-1-PBS

Basic Information

Catalog Number:

GenBank Accession Number:

Purification Method: Protein G purification

67617-1-PBS

GeneID (NCBI):

CloneNo.:

BC015781

2B5B4

100ug, Concentration: 1mg/ml by Nanodrop:

UNIPROT ID: Q96BA8

Mouse

Full Name: cAMP responsive element binding

Isotype: lgG1

protein 3-like 1

Immunogen Catalog Number: AG28042

Calculated MW: 57 kDa

Observed MW:

58 kDa

Applications

Tested Applications:

WB, Indirect ELISA

Species Specificity:

Human, mouse, rat

Background Information

Cyclic AMP-responsive element-binding protein 3-like protein 1(CREB3L1) belongs to a family of transcription factors that are synthesized as membrane-bound precursors in the endoplasmic reticulum (ER) and then transported to the Golgi where they are activated through regulated intramembrane proteolysis (RIP). Also it participates in ERstress response in astrocytes in the central nervous system. It may has a role in gliosis, and involves in activation of transcription through box-B element but not CRE. CREB3L1 acts as a transcription repressor in proliferation of virusinfected cell. The full-length precursor form (approximately 84 kDa) of CREB3L1 and the matured form of CREB3L1 is 58 kDa. (PMID: 20668028)

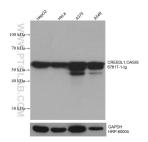
Storage

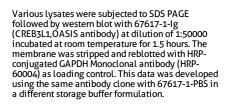
Storage: Store at -80°C. Storage Buffer:

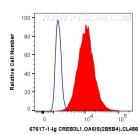
PBS Only

in USA), or 1(312) 455-8498 (outside USA)

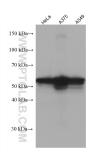
Selected Validation Data







1X10^6 HepG2 cells were intracellularly stained with 0.5 ug Anti-Human CREB3L1,OASIS (67617-1-1g, Clone:2B5B4) and Coralite® 488-Conjugated Goat Anti-Mouse 1gG(H+L) at dilution 1:1000 (red), or 0.5 ug Control Antibody. Cells were fixed with 4% PFA and permeabilized with Flow Cytometry Perm Buffer (PF00011-C). This data was developed using the same antibody clone with 67617-1-PBS in a different storage buffer formulation.



Various lysates were subjected to SDS PAGE followed by western blot with 67617-1-lg (CREB3L1,OASIS antibody) at dilution of 1:5000 incubated at room temperature for 1.5 hours. This data was developed using the same antibody clone with 67617-1-PBS in a different storage buffer formulation