For Research Use Only

HAX1 Monoclonal antibody

Catalog Number:67883-2-lg Featured Product 1 Publications

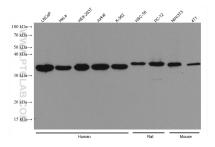


Catalog Number: GenBank Accession Number: **Purification Method: Basic Information** 67883-2-lg BC014314 Protein G purification GenelD (NCBI): CloneNo.: Size: 150ul , Concentration: 1000 ug/ml by 10456 2A12F11 Nanodrop: UNIPROT ID: Recommended Dilutions: Source: 000165 WB 1:5000-1:50000 Mouse IF/ICC 1:200-1:800 Full Name: Isotype: HCLS1 associated protein X-1 lgG1 Calculated MW: Immunogen Catalog Number: 32 kDa AG27244 Observed MW: 32 kDa **Applications Tested Applications:** Positive Controls: WB, IF/ICC, ELISA WB: LNCaP cells, HEK-293 cells, HeLa cells, HEK-293T **Cited Applications:** cells, Jurkat cells, K-562 cells, HSC-T6 cells, PC-12 ColP cells, NIH/3T3 cells, 4T1 cells **Species Specificity:** IF/ICC : HeLa cells, Human, mouse, rat **Cited Species:** human Notable Publications Author Pubmed ID Journal Application **Tingting Zhang** 37352750 Phytomedicine ColP Storage Storage: Store at -20°C. Stable for one year after shipment. Storage Buffer: PBS with 0.02% sodium azide and 50% glycerol pH 7.3. Aliquoting is unnecessary for -20°C storage *** 20ul sizes contain 0.1% BSA

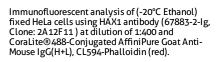
For technical support and original validation data for this product please contact: T: 1 (888) 4PTGLAB (1-888-478-4522) (toll free E: proteintech@ptglab.com in USA), or 1(312) 455-8498 (outside USA) W: ptglab.com

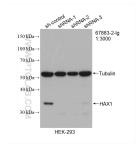
This product is exclusively available under Proteintech Group brand and is not available to purchase from any other manufacturer.

Selected Validation Data



Various lysates were subjected to SDS PAGE followed by western blot with 67883-2-lg (HAX1 antibody) at dilution of 1:10000 incubated at room temperature for 1.5 hours.





WB result of HAX1 antibody (67883-2-lg; 1:3000; incubated at room temperature for 1.5 hours) with sh-Control and sh-HAX1 transfected HEK-293 cells.