For Research Use Only

Alpha B Crystallin Monoclonal antibody Catalog Number:68001-1-Ig 1 Publications

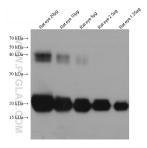
proteintech® Antibodies | ELISA kits | Proteins www.ptglab.com

Basic Information	Catalog Number: 68001-1-lg	GenBank Accession Number: BC007008 GeneID (NCBI):		Purification Method: Protein A purification			
	Size:			CloneNo.:			
	150ul , Concentration: 1000 ug/ml by Nanodrop; Source: Mouse Isotype: IgG2b Immunogen Catalog Number: AG8656		-	1B4C3			
		UNIPROT ID: P02511 Full Name:		Recommended Dilutions: WB 1:5000-1:50000 IHC 1:1000-1:4000			
					crystallin, alp	crystallin, alpha B	
					Calculated MW: 175 aa, 20 kDa		
		Observed MW 20-22 kDa	1				
		Applications	Tested Applications:	Positive Controls: WB : mouse eye tissue, rat eye tissue			
			WB, IHC, ELISA				
			Cited Applications: IHC : mou			e eye tissue,	
Species Specificity: Human, mouse, rat							
Cited Species: human							
Note-IHC: suggested antigen retrieval with TE buffer pH 9.0; (*) Alternatively, antigen retrieval may be performed with citrate buffer pH 6.0							
Background Information	Alpha B-crystallin, encoded by CRYAB gene, is multifunctional, serving as both a major structural protein in the lens and a small heat-shock protein in other tissues in mammals. Alpha B-crystallin may contribute to the transparency and refractive index of the lens. Single nucleotide polymorphisms (SNPs) in the promoter region of CRYAB gene have been associated with in multiple sclerosis. Mutations in the CRYAB gene cause distinct clinical phenotypes including isolated posterior polar cataract, myofibrillar myopathy, cardiomyopathy, or a multisystemic disorder combining all these features. Impairment of alpha-B crystallin dimerization may be relevant to the pathogenesis of these disorders.						
Na ta bila Dashili as ti su a							
Notable Publications	Author Pub	medID	Journal	Application			
	Bo Tian 387	87373	Aging (Albany NY)	IP			
Storage	Storage: Store at -20°C. Storage Buffer:	0/ -1111-					
	PBS with 0.02% sodium azide and 50	% glycerol pH	7.3.				

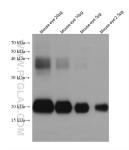
For technical support and original validation data for this product please contact: T: 1 (888) 4PTGLAB (1-888-478-4522) (toll free E: proteintech@ptglab.com in USA), or 1(312) 455-8498 (outside USA) W: ptglab.com

This product is exclusively available under Proteintech Group brand and is not available to purchase from any other manufacturer.

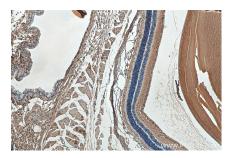
Selected Validation Data



rat eye tissue were subjected to SDS PAGE followed by western blot with 68001-1-lg (aB-Crystallin antibody) at dilution of 1:20000 incubated at room temperature for 1.5 hours.



mouse eye tissue were subjected to SDS PAGE followed by western blot with 68001-1-1g (aB-Crystallin antibody) at dilution of 1:20000 incubated at room temperature for 1.5 hours.



Immunohistochemical analysis of paraffinembedded mouse eye tissue slide using 68001-1-lg (Alpha B Crystallin antibody) at dilution of 1:2000 (under 10x lens). Heat mediated antigen retrieval with Tris-EDTA buffer (pH 9.0).