For Research Use Only

SNX15 Monoclonal antibody

Catalog Number:68239-1-lg



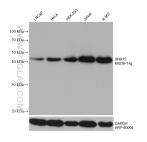
Basic Information	Catalog Number: 68239-1-lg	GenBank Accession Number BC009897	r: Purification Method: Protein A purification	
	Size: 150ul , Concentration: 1000 ug/ml by Nanodrop; Source: Mouse Isotype: IgG2a Immunogen Catalog Number: AG8839	GeneID (NCBI): 29907 UNIPROT ID: Q9NRS6 Full Name: sorting nexin 15 Calculated MW: 342 aa, 38 kDa	CloneNo.: 1A10B7	
			Recommended Dilutions: WB 1:5000-1:50000 IHC 1:200-1:800	
			IF/ICC 1:400-1:1600	
		Observed MW: 40-50 kDa		
Applications	Tested Applications: WB, IHC, IF/ICC, ELISA Species Specificity:	WB:	t <mark>ive Controls:</mark> LNCaP cells, HeLa cells, HEK-293 cells, Jurkat 5, K-562 cells	
	human Note-IHC: suggested antigen retrieval with TE buffer pH 9.0; (*) Alternatively, antigen retrieval may be performed with citrate buffer pH 6.0		IHC : human kidney tissue,	
			CC : U2OS cells,	
Background Information	SNX15 belongs to the sorting nexin family and is involved in several stages of intracellular trafficking. Overexpression of SNX15 results in a decrease in the processing of insulin and hepatocyte growth factor receptors to their mature subunits (PMID: 11085978). SNX15 is widely expressed, with the highest expression in skeletal muscle, heart, brain, kidney, spleen, thymus, and small intestine.			
Storage	Storage: Store at -20°C. Stable for one year after Storage Buffer: PBS with 0.02% sodium azide and 50°	% glycerol pH 7.3.		
*** 20ul sizes contain 0.1% BSA	Aliquoting is unnecessary for -20 $^{\circ}$ C s	torage		

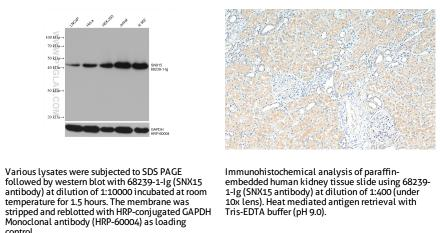
For technical support and original validation data for this product please contact:T: 1 (888) 4PTGLAB (1-888-478-4522) (toll freeE: proteintech@ptglab.comin USA), or 1(312) 455-8498 (outside USA)W: ptglab.com

This product is exclusively available under Proteintech Group brand and is not available to purchase from any other manufacturer.

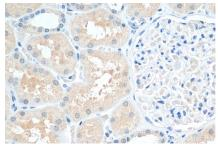
Selected Validation Data

control.

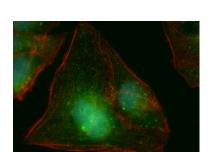




Immunohistochemical analysis of paraffin-embedded human kidney tissue slide using 68239-1-Ig (SNX15 antibody) at dilution of 1:400 (under 10x lens). Heat mediated antigen retrieval with Tris-EDTA buffer (pH 9.0).



Immunohistochemical analysis of paraffin-embedded human kidney tissue slide using 68239-1-Ig (SNX15 antibody) at dilution of 1:400 (under 40x lens). Heat mediated antigen retrieval with Tris-EDTA buffer (pH 9.0).



Immunofluorescent analysis of (4% PFA) fixed U2OS cells using SNX15 antibody (68239-1-1g, Clone: 1A10B7) at dilution of 1:800 and CoraLite®488-Conjugated Goat Anti-Mouse IgG(H+L) (SA00013-1), CL594-phalloidin (red).