For Research Use Only

RABEP1 Monoclonal antibody, PBS Only



Purification Method:

Protein G purification

CloneNo.:

1E7E11

Catalog Number: 68285-1-PBS

Basic Information

Catalog Number: GenBank Accession Number:

68285-1-PBS BC041700

GeneID (NCBI): 100ug, Concentration: 1 mg/ml by

Nanodrop; **UNIPROT ID:** Q15276 Mouse Full Name:

Isotype: rabaptin, RAB GTPase binding effector

lgG1 protein 1

Immunogen Catalog Number: Calculated MW: AG6023 99 kDa

> Observed MW: 100-105 kDa

Applications

Tested Applications: WB, IF, Indirect ELISA

Species Specificity: Human, Mouse, Rat, Rabbit, Pig

Background Information

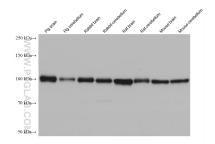
Rab GTPase-binding effector protein 1 is an enzyme that in humans is encoded by the RABEP1 gene. It belongs to $rabapt in \ protein \ family. \ RABEP1\ act\ as\ linker\ between\ gamma-adapt in,\ RAB4A\ and\ RAB5A.\ It\ is\ involved\ in$ endocytic membrane fusion and membrane trafficking of recycling endosomes. (PMID: 22841712)

Storage

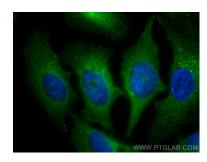
Storage: Store at -80°C. Storage Buffer:

PBS Only

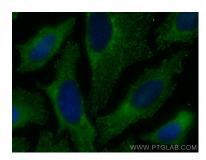
Selected Validation Data



Various lysates were subjected to SDS PAGE followed by western blot with 68285-1-lg (RABEP1 antibody) at dilution of 1:20000 incubated at room temperature for 1.5 hours. This data was developed using the same antibody clone with 68285-1-PBS in a different storage buffer formulation.



Immunofluorescent analysis of (-20°C Methanol) fixed Hela cells using RABEP1 antibody (68285-1-Ig, Clone: 1E7E11) at dilution of 1:400 and CoraLite® 488-Conjugated AffiniPure Goat Anti-Mouse IgG(H+L). This data was developed using the same antibody clone with 68285-1-PBS in a different storage buffer formulation.



Immunofluorescent analysis of (-20°C Methanol) fixed Hela cells using RABEP1 antibody (68285-1-1g, Clone: 1£7£11) at dilution of 1:800 and CoraLite® 488-Conjugated AffiniPure Goat Anti-Mouse IgG(H+L). This data was developed using the same antibody clone with 68285-1-PBS in a different storage buffer formulation.