For Research Use Only

## RABL3 Monoclonal antibody, PBS Only (Capture)

www.ptglab.com

**Purification Method:** 

CloneNo.:

2G2G2

Protein G Magarose purification

Catalog Number: 68342-2-PBS

**Basic Information** 

Catalog Number: GenBank Accession Number:

68342-2-PBS BC020832

GeneID (NCBI): Size: 100ug, Concentration: 1 mg/ml by 285282

Nanodrop: **UNIPROT ID:** Q5HYI8 Mouse Full Name:

Isotype: RAB, member of RAS oncogene

family-like 3 lgG1 Immunogen Catalog Number: Calculated MW: 236 aa, 26 kDa AG33137

**Applications** 

**Tested Applications:** 

Cytometric bead array, Indirect ELISA

Species Specificity:

**Product Information** 

68342-2-PBS targets RABL3 as part of a matched antibody pair:

MP50900-1: 68342-2-PBS capture and 68342-3-PBS detection (validated in Cytometric bead array)

MP50900-2: 68342-2-PBS capture and 68342-4-PBS detection (validated in Cytometric bead array)

MP50900-3: 68342-2-PBS capture and 68342-5-PBS detection (validated in Cytometric bead array)


Unconjugated mouse monoclonal antibody pair in PBS only (BSA and azide free) storage buffer at a concentration of 1 mg/mL, ready for conjugation.


This conjugation ready format makes antibodies ideal for use in many applications including: ELISAs, multiplex assays requiring matched pairs, mass cytometry, and multiplex imaging applications. Antibody use should be optimized by the end user for each application and assay.


Storage

Storage: Store at -80°C. Storage Buffer: PBS Only

## **Selected Validation Data**







Cytometric bead array standard curve of MP50900-1, RABL3 Monoclonal Matched Antibody Pair, PBS Only. Capture antibody: 68342-2-PBS. Detection antibody: 68342-3-PBS. Standard:Ag33137. Range: 0.098-100 ng/mL

Cytometric bead array standard curve of MP50900-2, RABL3 Monoclonal Matched Antibody Pair, PBS Only. Capture antibody: 68342-2-PBS. Detection antibody: 68342-4-PBS. Standard:Ag33137. Range: 0.098-100 ng/mL

Cytometric bead array standard curve of MP50900-3, RABL3 Monoclonal Matched Antibody Pair, PBS Only. Capture antibody: 68342-2-PBS. Detection antibody: 68342-5-PBS. Standard:Ag33137. Range: 0.098-100 ng/mL