For Research Use Only

CD16 Monoclonal antibody, PBS Only (Detector)

www.ptglab.com

Purification Method:

Protein G purification

CloneNo.:

2D6C2

Catalog Number: 68897-1-PBS

Basic Information

Catalog Number: GenBank Accession Number:

68897-1-PBS BC017865 GeneID (NCBI):

100ug, Concentration: 1 mg/ml by

Nanodrop: ENSEMBL Gene ID: Source: ENSG00000203747 Mouse **UNIPROT ID:**

Isotype: P08637 lgG1 Full Name:

Fc fragment of IgG, low affinity IIIa,

receptor (CD16a) Calculated MW: 254 aa, 29 kDa

Applications

Tested Applications:

Cytometric bead array, Indirect ELISA, Sample test

Species Specificity:

Product Information

68897-1-PBS targets CD16 as part of a matched antibody pair:

MP50298-1: 66779-2-PBS capture and 68897-1-PBS detection (validated in Cytometric bead array)

MP50298-2: 66779-3-PBS capture and 68897-1-PBS detection (validated in Cytometric bead array)

Unconjugated mouse monoclonal antibody pair in PBS only (BSA and azide free) storage buffer at a concentration of 1 mg/mL, ready for conjugation.

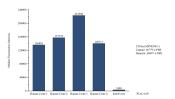
This conjugation ready format makes antibodies ideal for use in many applications including: ELISAs, multiplex assays requiring matched pairs, mass cytometry, and multiplex imaging applications. Antibody use should be optimized by the end user for each application and assay.

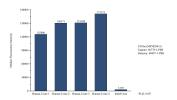
Storage


Storage: Store at -80°C.

Storage Buffer: PBS only, pH7.3

Selected Validation Data








Cytometric bead array of Human urine using MP50298-1, CD16a Monoclonal Matched Antibody Pair, PBS Only. Capture antibody: 66779-2-PBS. Detection antibody: 68897-1-PBS. Urine of four individual healthy human donors was analyzed using MP50298-1.

Cytometric bead array of Human urine using MP50298-2, CD16a Monoclonal Matched Antibody Pair, PBS Only. Capture antibody: 66779-3-PBS. Detection antibody: 68897-1-PBS. Urine of four individual healthy human donors was analyzed using MP50298-2.

Cytometric bead array standard curve of MP50298-1, CD16 Monoclonal Matched Antibody Pair, PBS Only. Capture antibody: 66779-2-PBS. Detection antibody: 68897-1-PBS. Standard:Eg31662. Range: 3.125-100 ng/mL



Cytometric bead array standard curve of MP50298-2, CD16 Monoclonal Matched Antibody Pair, PBS Only. Capture antibody: 66779-3-PBS. Detection antibody: 68897-1-PBS. Standard:Eg31662. Range: 3.125-100 ng/mL