For Research Use Only

TOM20 Recombinant antibody

Catalog Number:80501-1-RR

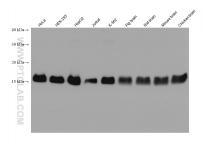


Basic Information	Catalog Number: 80501-1-RR	GenBank Accession Number: BC000882		Purification Method: Protein A purification	
	Size: 100ul, Concentration: 500 ug/ml by Nanodrop; Source: Rabbit Isotype: IgG Immunogen Catalog Number: AG2378	GenelD (NCBI): 9804		CloneNo.: 1D22	
		UNIPROT ID: Q15388		Recommended Dilutions: WB 1:2000-1:10000	
		Full Name: translocase of outer mitochondrial membrane 20 homolog (yeast) Calculated MW: 145 aa, 16 kDa		IHC 1:50-1:500 IF/ICC 1:50-1:500	
					Observed MW: 16 kDa
		Applications	Tested Applications:		Positive Controls:
WB, IHC, IF/ICC, ELISA Species Specificity: human, mouse, rat, pig, chicken, zebr.	cells, Jurkat o		lls, zebrafish tissue, HEK-293 cells, HepG2 cells, K-562 cells, pig brain tissue, rat mouse brain tissue, chicken brain tissue		
Note-IHC: suggested antigen r			IHC : human liver tissue,		
TE buffer pH 9.0; (*) Alternativ retrieval may be performed w buffer pH 6.0			IF/ICC : HepG2 cells, HeLa cells		
Background Information	TOM20, also named as KIAA0016, belongs to the Tom20 family. It is a central component of the receptor complex responsible for the recognition and translocation of cytosolically synthesized mitochondrial preproteins. Together with TOM22, TOM20 functions as the transit peptide receptor at the surface of the mitochondrion outer membrane and facilitates the movement of preproteins into the TOM40 translocation pore. TOM20 is characterized as major docking receptors to mediate the recognition by different mechanisms.				
Storage	Storage: Store at -20°C. Stable for one year after shipment. Storage Buffer: PBS with 0.02% sodium azide and 50% glycerol, pH7.3 Aliquoting is unnecessary for -20°C storage				
*** 20ul sizes contain 0.1% BSA					

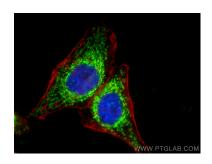
For technical support and original validation data for this product please contact:T: 1 (888) 4PTGLAB (1-888-478-4522) (toll free
in USA), or 1(312) 455-8498 (outside USA)E: proteintech@ptglab.comW: ptglab.comW: ptglab.com

This product is exclusively available under Proteintech Group brand and is not available to purchase from any other manufacturer.

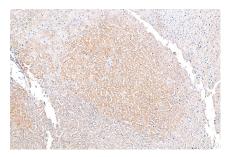
Selected Validation Data



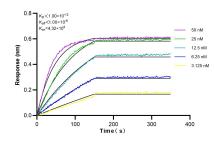
Various lysates were subjected to SDS PAGE followed by western blot with 80501-1-RR (TOM20 antibody) at dilution of 1:5000 incubated at room temperature for 1.5 hours.



Immunofluorescent analysis of (4% PFA) fixed HepG2 cells using TOM20 antibody (80501-1-RR, Clone: 1D22) at dilution of 1:200 and CoraLite®488-Conjugated AffiniPure Goat Anti-Rabbit IgG(H+L), CL594-Phalloidin (red).



Immunohistochemical analysis of paraffinembedded human liver tissue slide using 80501-1-RR (TOM20 antibody) at dilution of 1:200 (under 10x lens). Heat mediated antigen retrieval with Tris-EDTA buffer (pH 9.0).



Biolayer interferometry (BLL) kinetic assays of 80501-1-RR against Human TOM20 were performed. The affinity constant is below 1 pM.