For Research Use Only

KPNA4 Recombinant antibody, PBS Only **proteintech**®

Catalog Number:82898-1-PBS

Featured Product

Antibodies | ELISA kits | Proteins Uni-rAb www.ptglab.com

Basic Information

Catalog Number: 82898-1-PBS Size: 100ug , Concentration: 1mg/ml by Nanodrop; Source: Rabbit Isotype: IgG Immunogen Catalog Number: AG3133 GenBank Accession Number: BC034493 GeneID (NCBI): 3840 UNIPROT ID: 000629 Full Name: karyopherin alpha 4 (importin alpha 3) Calculated MW: 521 aa, 58 kDa Observed MW: 58 kDa Purification Method: Protein A purification CloneNo.: 230098H3

Applications

Tested Applications: WB, IF/ICC, FC (Intra), Indirect ELISA Species Specificity: human


Storage

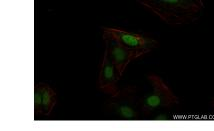
Storage: Store at -80°C. Storage Buffer: PBS Only

For technical support and original validation data for this product please contact:T: 1 (888) 4PTGLAB (1-888-478-4522) (toll freeE: proteintech@ptglab.comin USA), or 1(312) 455-8498 (outside USA)W: ptglab.com

This product is exclusively available under Proteintech Group brand and is not available to purchase from any other manufacturer.

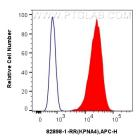
Selected Validation Data



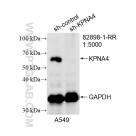


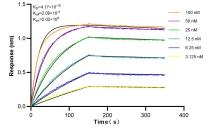
Various lysates were subjected to SDS PAGE Inn followed by western blot with 82898-1-RR (KPNA4 antibody) at dilution of 1:10000 incubated at room temperature for 1.5 hours. This data was developed using the same antibody clone with 82898-1-PBS in a different storage buffer formulation. (red

Immunofluorescent analysis of (4% PFA) fixed U2OS cells using KPNA4 antibody (82898-1-RR, Clone: 230098H3) at dilution of 1:500 and CoraLite® 488-Conjugated AffiniPure Goat Anti-Rabbit [gC[H+L] (SA00013-2), CL594-Phalloidin (red). This data was developed using the same antibody clone with 82898-1-PBS in a different storage buffer formulation.



1x10⁶6 HeLa cells were intracellularly stained with 0.13 ug Anti-Human KPNA4 (82898-1-RR, Clone:230098H3) and APC-Conjugated AffiniPure Goat Anti-Rabbit IgG(H+L) at dilution 1:166 (red), or 0.13 ug Rabbit IgG control Rabbit PolyAb (30000-0-AP, Clone:) (blue). Cells were fixed with 4% PFA and permeabilized with Flow Cytometry Perm Buffer (PF00011-C). This data was developed using the same antibody clone with 82898-1-PBS in a different storage





WB result of KPNA4 antibody (82898-1-RR; 1:5000; incubated at room temperature for 1.5 hours) with sh-Control and sh-KPNA4 transfected A549 cells. This data was developed using the same antibody clone with 82898-1-PBS in a different storage buffer formulation.

Biolayer interferometry (BLl) kinetic assays of 82898-1-RR against Human KPNA4 were performed. The affinity constant is 0.417 nM.