## For Research Use Only

## TRPV2 Recombinant antibody

Catalog Number:83022-1-RR



**Purification Method:** 

Protein A purification

**Basic Information** 

Catalog Number: GenBank Accession Number:

83022-1-RR BC018926

GeneID (NCBI): CloneNo.: 100ul , Concentration: 1000 ug/ml by 51393230141C3

Nanodrop; **UNIPROT ID:** Recommended Dilutions: Q9Y5S1 WB 1:2000-1:10000

Rabbit Full Name:

Isotype: transient receptor potential cation IgG channel, subfamily V, member 2

Immunogen Catalog Number: Calculated MW: AG8864 764 aa, 86 kDa

> Observed MW: ~80 kDa

**Applications** 

**Tested Applications:** Positive Controls: WB, FC (Intra), ELISA WB: HT-1080 cells,

Species Specificity:

## **Background Information**

Transient receptor potential vanilloid 2 (TRPV2), also name as VRL-1, plays a critical role in neuronal development, cardiac function, immunity, and cancer (PMID: 31566564). It has been found to play an essential role in sustained intracellular Ca2+ concentration increase (PMID: 31857697). It's reported that TRPV2 is activated by high temperatures, with a threshold of around 52°C (PMID: 10201375).

Storage

Storage:


Store at -20°C. Stable for one year after shipment.

PBS with 0.02% sodium azide and 50% glycerol pH 7.3.

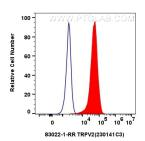
Aliquoting is unnecessary for -20°C storage

\*\*\* 20ul sizes contain 0.1% BSA

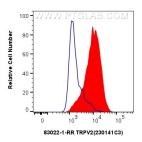
## **Selected Validation Data**



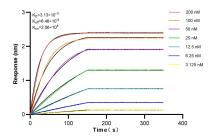
HT-1080 cells were subjected to SDS PAGE followed by western blot with 83022-1-RR (TRPV2 antibody) at dilution of 1:5000 incubated at room temperature for 1.5 hours.



1x10^6 K562 were intracellularly stained with 0.2 ug TRPV2 Recombinant antibody (83022-1-RR, Clone:230141C3) and CoraLite®488-Conjugated AffiniPure Goat Anti-Rabbit IgG(H+L) (SA00013-2) (red), or 0.2 ug Isotype Control (blue). Cells were fixed with 4% PFA and permeabilized with Flow Cytometry Perm Buffer (PF00011-C).



1x10^6 SH-SY5Y cells were intracellularly stained with 0.25 ug TRPV2 Recombinant antibody (83022-1-RR, Clone:230141C3) and CoraLite® 488-Conjugated Goat Anti-Rabbit 1gG(H+L) (SA00013-2) (red), or 0.25 ug Rabbit 1gG isotype Control RecAb (98136-1-RR, Clone: 240953C9) (blue). Cells were fixed and permeabilized with Transcription Factor Staining Buffer Kit (PF00011).



Biolayer interferometry (BLI) kinetic assays of 83022-1-RR against Human TRPV2 were performed. The affinity constant is 31.3 pM.