For Research Use Only

RPS18 Recombinant antibody, PBS Only

Catalog Number:83327-1-PBS

Proteintech<sup>®</sup> Antibodies | ELISA kits | Proteins Uni-rAb www.ptglab.com

## **Basic Information**

Catalog Number: 83327-1-PBS Size: 100ug , Concentration: 1 mg/ml by Nanodrop; Source: Rabbit Isotype: IgG Immunogen Catalog Number: AG12505 GenBank Accession Number: BC 106063 GeneID (NCBI): 6222 UNIPROT ID: P62269 Full Name: ribosomal protein S18 Calculated MW: 152 aa, 18 kDa

Purification Method: Protein A purfication CloneNo.: 240004C10

## **Applications**

## Tested Applications: IF/ICC, FC (Intra), Indirect ELISA Species Specificity: human

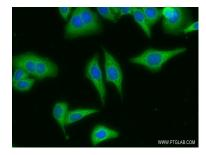
Storage

Storage: Store at -80°C. Storage Buffer: PBS Only

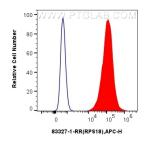
For technical support and original validation data for this product please contact:T: 1 (888) 4PTGLAB (1-888-478-4522) (toll freeE: proteintech@ptglab.comin USA), or 1(312) 455-8498 (outside USA)W: ptglab.com

This product is exclusively available under Proteintech Group brand and is not available to purchase from any other manufacturer.

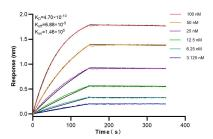
## Selected Validation Data



Immunofluorescent analysis of (-20°C Ethanol) fixed HepG2 cells using RPS18 antibody (83327-1-RR, Clone: 240004C10) at dilution of 1:0 and CoraLite@488-Conjugated AffiniPure Goat Anti-Rabbit IgC(H+L) (SA00013-2). This data was developed using the same antibody clone with 83327-1-PBS in a different storage buffer formulation.



1x10^6 HepG2 cells were intracellularly stained with 0.25 ug RP518 Recombinant antibody (83327-1-RR, Clone:240004C10) and APC-Conjugated AffiniPure Goat Anti-Rabbit IgG(H+L)(red), or 0.25 ug Isotype Control (blue). Cells were fixed with 4% PFA and permeabilized with Flow Cytometry Perm Buffer (PF00011-C). This data was developed using the same antibody clone with 83327-1-PBS in a different storage buffer formulation.



Biolayer interferometry (BLL) kinetic assays of 83327-1-RR against Human RPS18 were performed. The affinity constant is 0.47 nM.